

कोलकाता पत्तन न्यास KOLKATA PORT TRUST हल्दिया गोदी परिसर HALDIA DOCK COMPLEX उप प्रबंधक (आई. एंड सी. एफ.) Sr. Dy. Manager [I&CF]



SAGARMALA

No: 1&CF/IZ & R/SDM/ 1428

28.05.2020

Dr. Suresh Babu Pasupuleti

Scientist C
Ministry of Environment, Forest and Climate Change
Eastern Regional Office
A/3, Chandersekharpur
Bhubaneswar – 751 023

Sub: Compliance Report for the EC Conditions for the Project "Redevelopment of Cargo Handling Facilities at outer terminal (near 2nd Oil Jetty) at Haldia Dock Complex, Kolkata Port (West Bengal) by Kolkata Port Trust" for the Period of October 2019 to March 2020.

Ref: Environmental and CRZ Clearance Letter No. F.No.10-27/2015-IA-III dated 30.10.2018
Your Office Letter No. 102-589/17/EPE dated 14.02.2019
Your Office Letter No. File No. 106-12/EPE dated 11.05.2020

Sir,

With reference to the above, the six monthly compliance report (period: October 2019 to March 2020) of the subject-mentioned project is enclosed herewith as Appendix A along with the other relevant document (Annexure I to Annexure V).

The soft copy of the same will also be sent to the e-mail roez.bsr-mef@nic.in.

Encls: As above.

Thanking you,

P. DASGUPAA
Authorized Signatory

and Sr. Dy. Manager – I I&CF Division, HDC, KoPT

Copy to:

- Member Secretary, CPCB for information please.
- Member Secretary, WBPCB for information please.

APPENDIX - A

Name of the Project	:	Redevelopment of Cargo Handling Facilities at outer terminal (near 2 nd Oil Jetty) at Haldia Dock Complex, Kolkata Port (West Bengal) by Kolkata Port Trust
Clearance Letter/s No. and Date	•	F.No.10-27/2015-IA-III dated 30.10.2018
Period of Compliance Report	•	October 2019 to March 2020

October 2019 - March 2020

SI No	Condition of EC	Compliance Status of Action Plan
	Specific Condition	
i	Construction activity shall be carried out strictly according to the provisions of CRZ Notification, 2011. No construction work other than those	proposed project was initiated from 28.02.2020 but due to current COVID-19 pandemic outbreak, the said activity was
		Notification, 2011.
ii	All the recommendations and conditions stipulated by the West Bengal Coastal Zone Management Authority (WBCZMA) vide letter No. 958/EN/T-II-4/005/2017 dated 8 th May, 2017 shall be strictly complied with.	
111	The project proponent shall ensure that the project is in consonance with the new CZMF prepared by the State Government under the provisions of CRZ Notification, 2011.	the WBCZMA recommendations.
iv	The project proponent shall ensure that no creeks or rivers are blocked due to any activitie at the project site and free flow of water i maintained.	s construction or operation activities at the s project site and free flow of water will be maintained.
v	Dredging shall not be carried out during the fish breeding season	The project activity will not be hampering for fish breeding.
vi	Dredging, etc. shall be carried out in the confined manner to reduce the impacts of marine environment.	
vii	Dredged material shall be disposed safely in the	
viii	Shoreline shall not be disturbed due to dumping Periodical study on shore line changes shall be conducted and mitigation carried out, necessary. The details shall be submitted alon with the six monthly monitoring report.	e compiled if any changes occur during the if project activity. g
ix	While carrying out dredging, an independer monitoring shall be carried out by Governmen Agency / Institute to check the impact an necessary measures shall be taken on priorit basis if any adverse impact is observed.	nt d
x	The fresh water requirement (274 KLD) for th	e A consent granted by HDA for fresh wate



SIX MONTHLY COMPLIANCE STATEMENT FOR THE PROJECT "REDEVELOPMENT OF CARGO HANDLING FACILITIES AT OUTER TERMINAL (NEAR 2ND OIL JETTY) AT HALDIA DOCK COMPLEX, KOLKATA PORT (WEST BENGAL) BY KOLKATA PORT TRUST (F.NO.10-27/2015-IA-III DATED — March 30.10.2018)"

October 2019 -March 2020

SI No	Condition of EC	Compliance Status of Action Plan
		requirement of the said project (Annexure
	Development Authority (HDA)	II).
хi	Marine ecological studies as carried out under the supervision of Experts from the Centre of Advanced Study (CAS) in Marine Biology of Annamalai University, Tamil Nadu and its mitigation measures for protection of phytoplankton, zooplanktons, Macro benthos etc. as given in the EIA-EMP Report shall be	
	complied with in letter and spirit.	100 20 20 20 20 20 20 20 20 20 20 20 20 2
	A copy of the Marine and riparian biodiversity management plan duly validated by the State Biodiversity Board shall be submitted before commencement of implementation	management plan already validated by the West Bengal Biodiversity Board, letter no 237/4M(Bio)-I/2006 dated 08.01.2018 (Annexure III).
	A continuous monitoring programme covering all the seasons on various aspects of the coastal environs need to be undertaken by a competent organization available in the State or by entrusting to the National Institutes / renowned Universities with rich experiences in marine science aspects. The monitoring should cover various physico-chemical parameters coupled with biological indices such as microbes, plankton, benthos and fishes on a periodic basis during construction and operation phase of the project. Any deviations in the parameters shall be given adequate care with suitable measures to conserve the marine environment and its resources.	by the MoEF & CC and NABL accredited environmental monitoring laboratory. Environmental monitoring report is enclosed as Annexure IV.
	Marine ecology shall be monitored regularly also in terms of sea weeds, sea grasses, mudflats, sand dunes, fisheries, echinoderms, shrimps, turtles, corals, coastal vegetation, mangroves and other marine biodiversity components as part of the management plan. Marine ecology shall be monitored regularly also in terms of all micro, macro and mega floral and faunal components of marine biodiversity.	executed as per environmental monitoring plan of EIA Report. As per records, there is no evidence of sea weeds, sea grasses, turtle corals, mudflats, sand dunes, etc. in the riverine ecosystem
xv	The project proponents would also draw up and implement a management plan for the	The proposed project is being implemented for loading and unloading of liquid cargos only.

SIX MONTHLY COMPLIANCE STATEMENT FOR THE PROJECT "REDEVELOPMENT OF CARGO HANDLING FACILITIES AT OUTER TERMINAL (NEAR 2ND OIL JETTY) AT HALDIA DOCK COMPLEX, Coctober 2019 KOLKATA PORT (WEST BENGAL) BY KOLKATA PORT TRUST (F.NO.10-27/2015-IA-III DATED March 2020 30.10.2018)"

Si No	Condition of EC	Compliance Status of Action Plan
xvi	Spillage of fuel / engine oil and lubricants from	Will be complied during construction
	the construction site are a source of organic	activity.
	pollution which impacts marine life, particularly	
8	benthos. This shall be prevented by suitable	
	precautions and also by providing necessary	
	mechanisms to trap the spillage.	U. L. L. Construction and
xvii	Necessary arrangements for the treatment of	Will be compiled during construction and
	the effluents and solid wastes must be made and	operation phase.
	it must be ensured that they conform to the	
	standards laid down by the competen	
	authorities including the Central or State	
	Pollution Control Board and under the	•
	Environment (Protection) Act, 1986.	
xviii	All the recommendations mentioned in the rapid	Agreed.
	risk assessment report, disaster managemen	t
	plan and safety guidelines shall be implemented	
xix	Measures should be taken to contain, control	Agreed.
1	and recover the accidental spills of fuel an	<u> </u>
	cargo handle.	
XX	Necessary arrangement for general safety an	Complied.
	occupational health of people should be done i	n
	letter and spirit	
xxi	All the mitigation measures submitted in the El	A Will be compiled after commencement of
	report shall be prepared in a matrix format an	d the project.
	the compliance for each mitigation plan shall b	e
	submitted to the RO, MoEF&CC along with ha	IT.
	yearly compliance report.	
xxii	The project is recommended for grant	Agreed.
	Environmental and CRZ Clearance subject to fin	al l
es.	outcome/legal opinion on the Order dated 22r	d .
	November, 2017 of Hon'ble NGT in the Origin	al
	Application No. 424 of 2016 (Earlier O.A. No. 16	9
0	of 2015) and Original Application No. 11 of 201	.4
	in the matter of M/s. Mehdad & Anr. V	S.
	Ministry of Environment, Forests & Clima	te
	Change & Ors. and Shamsunder Shridhar Dalvi	&
	Ors. Vs. Govt. of India & Ors.	
В	General Conditions	الماسية مراجع مراجع الماسية
i	Appropriate measures must be taken wh	le Suitable measures nave been taken durir
	undertaking digging activities to avoid any like	ly digging activities at the time
	degradation of water quality.	construction.
ii	Full support shall be extended to the officers	of Agreed.



SIX MONTHLY COMPLIANCE STATEMENT FOR THE PROJECT "REDEVELOPMENT OF CARGO HANDLING FACILITIES AT OUTER TERMINAL (NEAR 2ND OIL JETTY) AT HALDIA DOCK COMPLEX, KOLKATA PORT (WEST BENGAL) BY KOLKATA PORT TRUST (F.NO.10-27/2015-IA-III DATED March 30.10.2018)"

October 2019 - March 2020

SI No	Condition of EC	Compliance Status of Action Plan
	this Ministry/ Regional Office at Bhubaneswar by	
	the project proponent during the inspection of	
i i	the project for the monitoring purposes by	
	furnishing full details and action plan including	
	action taken reports in respect of mitigation	
	measures and other environmental protection	
	activities.	
iii	A six-monthly monitoring report shall need to be	Environmental monitoring report is being
	submitted by the project proponents to the	submitted to the Regional Office along with
	Regional Office of this Ministry at Bhubaneswar	the six monthly compliance report in soft
	regarding the implementation of the stipulated	copy and hard copy within stipulated time.
	conditions.	
iv	Ministry of Environment, forest and Climate	
	Change or any other competent authority may	
	stipulate any additional conditions or modify the	
	existing ones, if necessary in the interest of	
	environment and the same shall be complied	
	with.	
V	The Ministry reserves the right to revoke this	Agreed.
	clearance if any of the conditions stipulated are	
e e	not complied with the satisfaction of the	
	Ministry.	
vi	In the event of a change in project profile or	Agreed.
6	change in the implementation agency, a fresh	
£	reference shall be made to the Ministry of	
	Environment, Forest and Climate Change.	
vii	The project proponent shall inform the Regional	Agreed.
	Office as well as the Ministry, the date of	The date of start of land development work
	financial closure and final approval of the project	has already informed to Regional Office
	by the concerned authorities and the date of	and Ministry vide letter no.
	start of land development work.	GM(Engg.)/906(E)/195 dated 12.02.2020
		(Annexure V).
viii	A copy of the clearance letter shall be marked to	Complied.
	concern Panchayat / local NGO, if any, from	
	whom any suggestion / representation has been	1
	made received while processing the proposal.	The second secon
ix	A copy of this clearance letter shall also be	Ine copy of the clearance letter has already
	displayed on the website of the concerned state	been forwarded to State Pollution Contro
1	Pollution Control Board. The Clearance lette	
	shall also be displayed at the Regional Office	
	District industries center and Collector's office	/
	Tehsildar's Office for 30 days.	



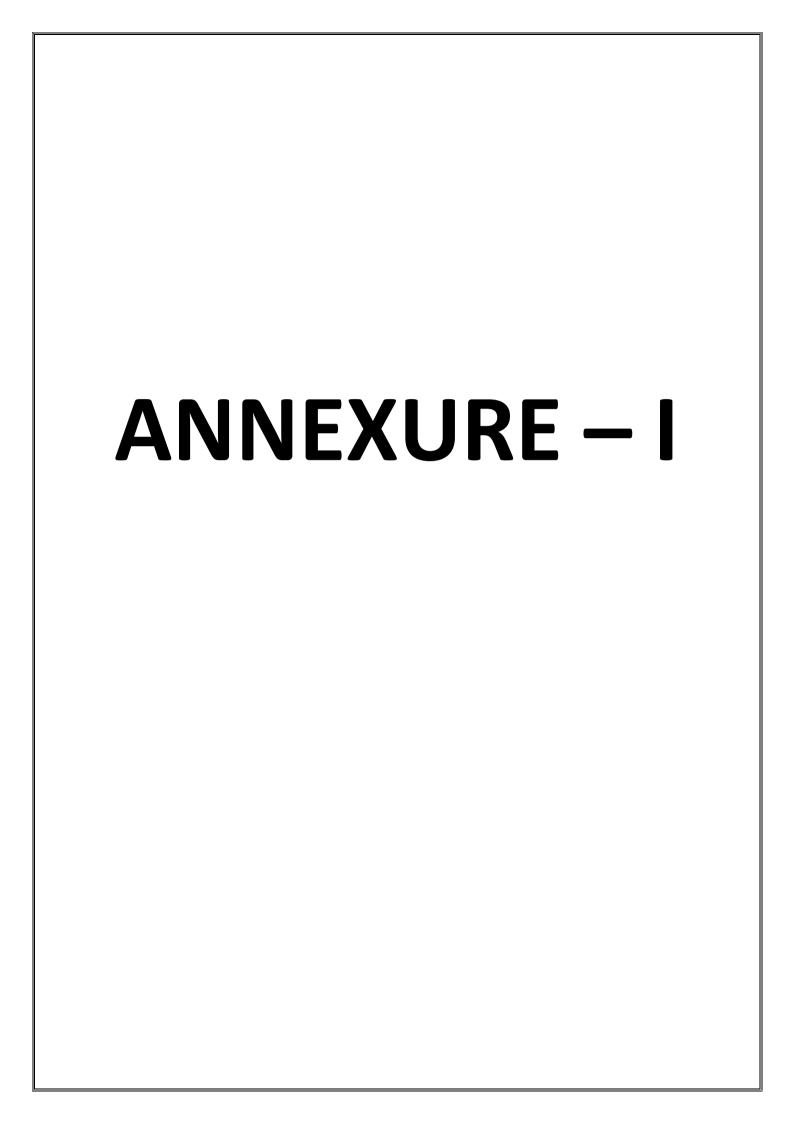
SIX MONTHLY COMPLIANCE STATEMENT FOR THE PROJECT "REDEVELOPMENT OF CARGO HANDLING FACILITIES AT OUTER TERMINAL (NEAR 2^{NO} OIL JETTY) AT HALDIA DOCK COMPLEX, KOLKATA PORT (WEST BENGAL) BY KOLKATA PORT TRUST (F.NO.10-27/2015-IA-III DATED - March 30.10.2018)"

October 2019 - March 2020

	List of Annexures
Annexure I	Consent to Establish
Annexure II	Copy of approval of HDA for fresh water requirement
Annexure III	Copy of approved letter of West Bengal Biodiversity Board regarding validation of Marine and riparian biodiversity management plan
Annexure IV	Environmental Monitoring Report
Annexure V	Copy of the letter no. GM(Engg.)/906(E)/195 dated 12.02.2020

P. DASGUPTA **Authorized Signatory** and Sr. Dy. Manager - I **I&CF Division, HDC, KoPT**





NOCNO153390

WEST BENGAL POLLUTION CONTROL BOARD

Paribesh Bhawan 10A, Block-LA, Sector-III Bidhannagar, Kolkata-700 098

Memo No 130 -2N-36/2013(E)

Dated 13.03.2018

From:

Member Secretary, West Bengal Pollution Control Board



To: The General Manager(Engineering),
Haldia Dock Complex, PO-Chiranjeebpur, PS-Sutahata,
Dist.-Purba Medinipur, PIN - 721604, West Bengal.

Sub:

Consent to Establish (NOC) from Environmental Point of View

Ref :

Your latter No SDM/RZ/107/787

Dated 21.02.2018

Dear Sirs

In response to the application for Consent to Establish (NOC) for proposed Unit of M/sKolkata
Port Trust, Haldia Dock Complex.

or MACON MARKET STATES THE PROPERTY OF Cargo handling facilities at outer terminal (near 2nd oil Jetty).

Haldia Dock Complex, Kolkata Port Trust, Haldia, Purba Medinipur,

this is to inform you that this Board hereby grants the Consent to Establish (NOC) from the environmental point of the above subject to the following conditions and special-conditions annexed.

- The quality of sewage and trade effluent to be discharged from your factory shall satisfy the permissible limits as prescribed in IS: 2490 (Pt. I) of 1974, and/or its subsequent amendment and Environment (Protection) Rules 1986.
- Suitable measures to treat your effluent shall be adopted by you in order to reduce the pollutional load so that the quality of the effluent satisfies the standards mentioned above.
- 3. You shall have to apply to this Board for its consent to operate and discharge of sewage and trade effluent according to the provisions of the water (Prevention & Control of Pollution) Act, 1974. No sewage or trade effluent shall be discharged by you without prior consent of this Board.
- 4. All emission from your factory shall conform to the standards as laid down by this Board.
- No. emission shall be permitted without prior approval of this Board and you shall apply to this Board for its consent to operate and atmospheric emission as per provision of the Air (Prevention & Control Pollution) act. 1981.
- No industrial plant, furnace, flues, chimneys, control equipment, etc. shall be constructed/reconstructed/ erected/re-erected without prior approval of this Rear?

NOC NO153390

- 7. You shall comply with
 - (i) Water (Prevention and Control of Pollution) Cess Act, 1977, if applicable.
 - (ii) Water (Prevention and Control of Pollution) Cess Act, 1978, if applicable.
 - (iii) Environment (Protection) Act, 1986
 - (iv) Environment (Protection) Rules, 1986
 - (v) Hazardous Wastes (Management and Handling) Rules, 1989 and Amended Rules, 2000
 - (vi) Manufacture, Storage and Import of Hazardous Chemicals Rules, 1989 and Amended Rules, 2000
 - Manufacture, Use, Import and Storage and Hazardous Micro-Organisms, Genetically Engineered Organisms or Cell Rules, 1989
 - (viii) The Public Liability Insurance Act, 1991 and Amended Act, 1992
 - (ix) The Public Liability Insurance Rules, 1991 and Amended Rules 1993
 - (x) Biomedical Wastes (Management & Handling) Rules, 1998 and Amended Rules 2000 if applicable.
 - (xi) Recycled Plastics Manufacture and Usage Rules 1999, if applicable and
 - (xii) Ozone Depleting Substances (Regulation & Control) Rules, 2000, if applicable
- You will have to abide by any other stipulations as may be prescribed by any authority/local bodies/Government Departments etc.

SPECIAL CONDITION:

See annexure.

Gross Capital Investment : Rs. 897800000/-

Any violation of the aforesaid conditions shall entail cancellation of this Consent to Establish (NOC)

Yours faithfully,

13.03.2018

Member Secretary SR. ENV. ENGR.

West Bengal Pollution Control Board EIM CELL)

Dated.....

Memo No. ——2N-36/2013(E)

Copy forwarded for information to:

Chief Inspector of Factories, Government of West Bengal, N. S. Building, Kolkata-700 001

 Director of Industries/Director of Cottage & Small Scale Industries, Government of West Bengal, N. S. Building, Kolkata-700 001

Guard file, West Bengal Pollution Control Board.

4. Environmental Engineer, I/II/Alipur R.O./Howrah R.O./Hooghly R.O./B.R.O./D.R.O./Haldia R.O./S.R.O./

Asansol/ Sub-R.O./WBPC Board

Himalaya Bhawan Delhi Road, Dankuni Dist. Hooghly

Vill, Panpur Kalyani Expressway P.O. Narayanpur

Dist. 24 Pgs. (N)

Sahid Khudiram Sarani City Centre, Durgapur-16 Dist. Burdwan 10, Camac Street 2nd Floor Kolkata-700 017

Paribesh Bhawan 10A, LA-Block, Sector-III Salt Lake City, Kolkata - 700 098 Block-05 at 40 Flats Complex Adjacent to Priyambada Housing Estate Paribahan Nagar Matigara, Siliguri Dist.-Darjeeling

P.O.: Khanjanchak, P.S. Durgachak Haldia-721602 Dist.: Purba Medinipur

Satya Chowdhury Indoor Stadium Balurchar Bandh Boad Asansol Sub-Regional Office ADDA Commercial Market (2nd Floor) Opposite Asansol Fire Station

Member Secretary./SR.E.E.

Annexure to NOC Sl. No. NO153390

Special Conditions issued to M/s Kolkata Port Trust for redevelopment of Cargo Handling Facilities at outer terminal (near 2nd Oil Jetty) at Haldia Dock Complex, Kolkata Port Trust (West Bengal)

A. Emission:-

1. Liquid cargo must be transported from ships to designated stockyard through closed pipelines.

B. Effluent:-

Domestic – wastewater generated from the entire project shall be treated in existing STP of Haldia Dock Complex comprising of waste stabilization pond. Proper storm water pollution prevention plan should be developed and implemented. Under no circumstances untreated waste water from any source including ballast water to be discharged outside or in the river.

C. Solid Waste :-

- Solid waste to be collected and disposed off through onsite compost plant regularly as per the Solid Waste Management Rules, 2016.
- Provisions of Construction and Demolition Management Rules, 2016 and Guidelines of CPCB on Environment Management of Construction & Demolition Waste, March 2017 to be strictly followed.
- Hazardous Waste to be collected and disposed of as per the Hazardous and Other Wastes (Handling and Trans-boundary Movement) Rules, 2016.

D. General:-

- Water sprinkling arrangement should be ensured at every loading and unloading point to prevent spreading
 of dust. Rubbish, debris, broken materials and others must be kept properly within project area at suitable
 place with proper water sprinkling to prevent fugitive dust spreading.
- Provision of drinking water, wastewater disposal and solid waste management should be ensured for labour camps. Proper sanitation facilities should be provided for construction workers to ensure environmental sanitation. Health and safety of the workers should be ensured during construction.
- Necessary dust barrier should be provided during construction phase. Before taking up the construction work it is preferable to enclose the area with some enclosure.
- Ground water should not be abstracted without obtaining prior permission of the Local body as well as the Competent Authority as per the West Bengal Ground Water Resources (Management, Control and Regulation) Act, 2005.
- 5. The proponent should strictly abide by The West Bengal Trees (Protection and Conservation in Non-Forest Areas) Act, 2006 and subsequent rules. No trees can be felled without prior permission from the Tree Cutting Authority constituted as per the West Bengal Trees (Protection and Conservation in Non-Forest Areas) Act, 2006 and subsequent rules. Adequate green belt is to be developed within the project site. Water intensive and/or invasive species should not be used for landscaping.
- Adequate firefighting storage should be provided as per Rules. Necessary preventive measures to avoid fire and explosion hazards as well as oil-spillage should be taken.
- 7. Onsite disaster management plan to be prepared and implemented.
- Adequate parking space should be provided within the project site as per Rules.
- Road design should be done with due consideration for environment and safety of users. The entry and exit points should be designed properly without disturbing the existing traffic.
- 10. No expansion of the project should be undertaken without prior permission of the State Board.
- Project proponent should not undertake any activity on any portion of land which is not under their legal possession.

Amans 13.03 201

1

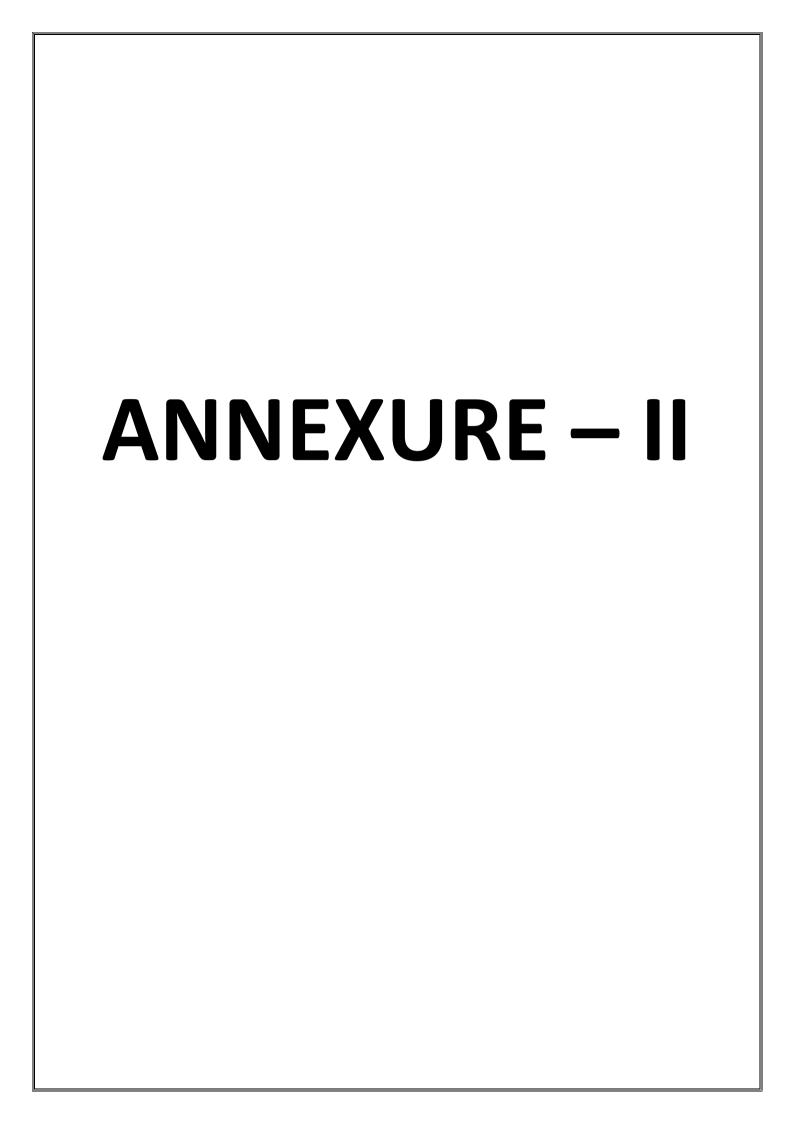
Annexure to NOC SI. No. NO153390

Special Conditions issued to M/s Kolkata Port Trust for redevelopment of Cargo Handling Facilities at outer terminal (near 2nd Oil Jetty) at Haldia Dock Complex , Kolkata Port Trust (West Bengal)

- 12. All necessary statutory clearances/licenses from competent authorities, as applicable to be obtained.
- 13. The unit should not start operation without obtaining 'Consent to Operate' from this Board.
- This NOC is issued as per condition laid down by the Expert Appraisal Committee (Infra-2) of MoEF &CC in its 25th meeting held on 29-30 November 2017.
- The project proponent must obtain Environmental Clearance as well as CRZ Clearance from the competent authorities before commencing project activity.
- 16. Environmental Management Plan (EMP), as proposed to be strictly complied with.
- This NOC is valid up to 28.02.2025 for redevelopment of Cargo Handling Facilities at outer terminal (near 2nd Oil Jetty) at Haldia Dock Complex , Kolkata Port Trust (West Bengal).

Member Secretary/Sr. Environmental Engineer (EIM Cell)

West Bengal Pollution Control Board





SR. DY. MANAGER (IZ & R)'
OFFICE DKT REGR. NO....
3598

1 7 JAN 2013

OFFICE OF THE CHIEF EXECUTIVE OFFICER

Haldia Development Authority (ISO 9001:2008 Certified)

(A Statutory Authority under Government of West Bengal)

City Centre, P.O. Debhog, Haldia-721657, Dist: Purba Medinipur

Ph.: (03224) 255926, Fax-255927, e-mail: con.hala@gmail.com Web.: www.hala.gov.in , Tall Free No. 1800-345-3224

Memo No.: 2582 /HDA/IX-A-14/1/7

Date: 17th Jan., 2011

From : The Chief Executive Officer
Haldia Development Authority

To : The Sr. Dy. Manager (IZ & R),

I & CF Division,

Kolkata Port Trust, Haldia Dock Complex,

Jawhar Tower, Haldia Township,

Dist.- Purba Medinipur.

Sub.: Confirmation of water supply quantity for Liquid Cargo Handling Jetty (Outer Terminal-II) near 2nd Oil Jetty on the River Hooghly at Haldia Dock Complex, Kolkata Port Trust (Jetty structure including Escape Route).

Ref.: Your letter vide No. I&CF/IZ&R/T/230/923 dated 04.01.2018.

Sir.

With reference to above, this is to inform you that this Authority hereby confirms to supply water from its surface water source for the proposed Liquid Cargo Handling Jetty (Outer Terminal-II) as per your stated requirement detailed below:

i) For Construction purpose : 17 Kilolittre per Day

ii) For Operational purpose : 274 Kilolittre per Day

This is for your information.

Thanking you.

Yours faithfully,

Chief Executive Officer

Haldia Development Authority

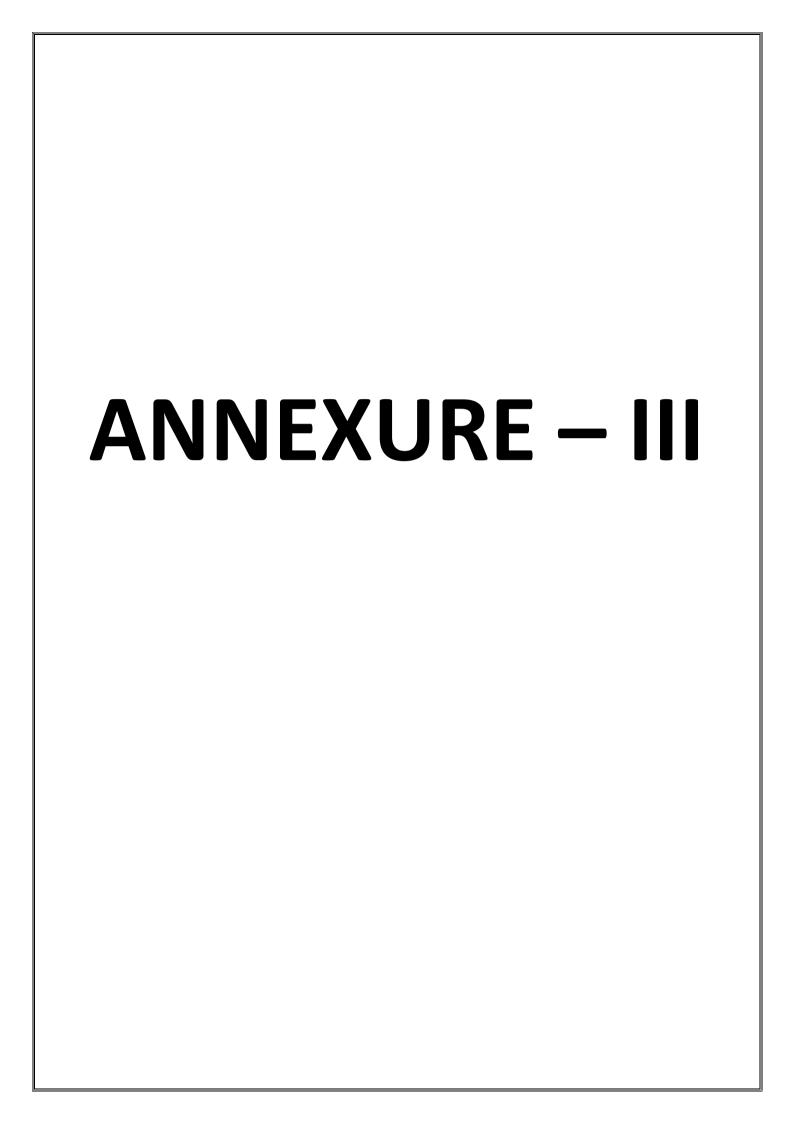
Date: 17th, Jan., 2018

Memo No.: 2582/10/HDA/IX-A-14/1/7

Copy forwared for kind information to:

· The Chairman, Haldia Development Authroty.

Chief Executive Officer Haldia Development Authority





West Bengal Biodiversity Board

(Department of Environment, Government of West Bengal)

226, 9,3,18

No. 237 /4M(Bio)-1/2006

विश्वकाता करन न्यास KOLKATA FORT TRUST गुन्धा अभियेता विभाग Chief Englasser's Dept

Date: 98/03/2018

From: Shri Sandipan Mukherjee, IFS

Member Secretary.

W.B. Biodiversity Board

Kolkata - 700106.

To: Shri G. Senthilvel,

Deputy Chairman, Haldia Dock Complex,

Kolkata Port Trust.

Haldia, Purba Medinipur

Sub.: Marine & Riparian Biodiversity Management Planby State Biodiversity Board in connection with the project "Redevelopment of cargo handling facilities at outer terminal (near 2nd, Oil jetty) at Haldia Dock Complex, Kolkata Port Trust".

Ref.: Letter No. CIV/ENV/RJH-72/221 dated 24.01. 18

Sir,

In response to your letter on the above mentioned subject, this is to inform you that the Marine & Riparian Biodiversity Management Plan for the project Redevelopment of cargo handling facilities at outer terminal (near 2nd. Oil jetty) at Haldia Dock Complex, Kolkata Port Trust, West Bengal, is hereby recommended by the W.B. Biodiversity Board subject to maintaining the following conditions.

During construction phase:

- No solid waste disposal should be made directly to the water/land.
- Net enclosures using silt screens are to be placed around the construction / piling area.
- iii) Construction activities should be carried out under confined condition.
- Vessels, operating during construction phase, should be equipped with spill response kits to stop accidental oil spills.
- v) Construction activities should not be done during fish breeding seasons.

cont.....p/2

Office: Prani Sampad Bhavan, 5th floor, LB - II, Sector - III, Salt Lake City, Kolkata - 700106 Ph.: 033 2335 2731: 033 2335 5954 : 033 2335 2763 (Telafax)

Website: wbbb.gov.in: Email: biodiversity.wbbb@nic.in, biodiversity.wbbb@gmail.com

During operational phase:

- i) Sewage water should be treated before disposal.
- Solid wastes, particularly the non-degradable ones, should be managed properly; should not be thrown directly to the environment.
- iii) Oil Spill Contingency Plan should be prepared and kept ready to operate in emergency.
- iv) Guidelines issued by the International Convention for the Prevention of Pollution from Ships, 1973 as modified by the Protocol of 1978 should be followed strictly during marine transportation.

During construction and operational phase as well, life and livelihoods of the local people, particularly of the fisher-folk, should not be interfered.

Side by side, Greenbelt is to be developed on the surroundings of the proposed area of activity and that should be maintained properly involving the local people. Selection of species of plants should be done in consultation with the experts. W.B.Biodiversity Board may provide that expertise support.

Steps should also be taken to enrich the Riparian vegetation. For that plantation of mangroves and other plants, depending upon the habitats, should be done. In this case also selection of species is vital and to be done in consultation with the experts. Nearby Nayachar, another area is to be identified to create a green-zone covering mangroves/other plants within five years. In and around Haldia, on the banks of Hooghly/Haldi, considerable area is to be covered by the vegetation within five years. So that, the statement made in this report — "The present study area did not show healthy riparian floral diversity which is also results in low riparian faunal accounts" — will be reversed. Nurseries for mangroves and other plants should also be developed involving local people. Local Biodiversity Management Committee may be consulted for such activity.

Further, it may be recommended to assess the status of biodiversity of the area in every five years and to take necessary measures accordingly.

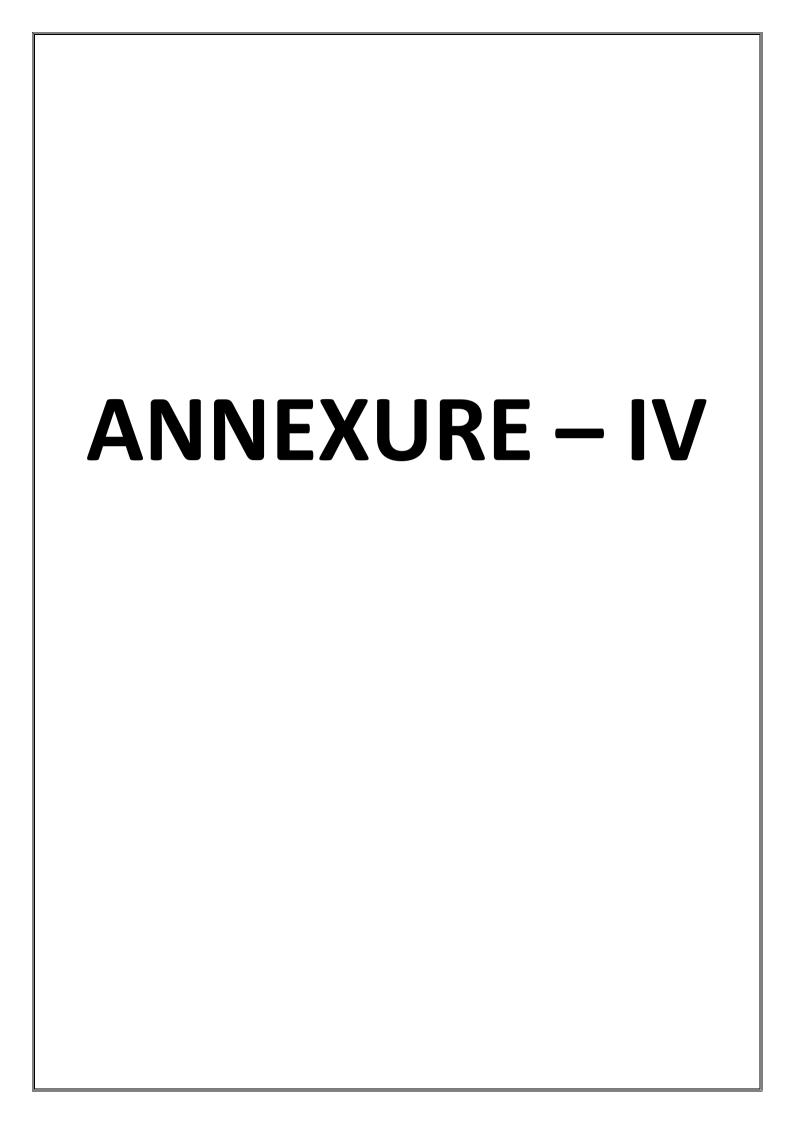
It may also be recommended to constitute an expert committee to supervise the activities towards biodiversity management surrounding the project area.

Thanking you,

Yours faithfully,

a and

(Sandipan Mukherjee)





EKO PRO ENGINEERS PVT. LTD.

Environmental Consultants and Analytical Laboratory

(An ISO 9001:2008 Certified Company)

Office & Laboratory: 32/41, South Side of G. T. Road, UPSIDC Industrial Area, Ghaziabad - 201 009 (Delhi-NCR) INDIA. Contact No.: 9711159210, 9711159427, SMS/Whatsapp No.: 9711163422; E-mail: email@ekopro.in, ekoproengineers@gmail.com, website: www.ekopro.in

ENVIRONMENTAL MONITORING POST MONSOON SEASON -OCT-DEC 2019

atKOLKATA PORT TRUST

HALDIA DOCK COMPLEX



Submitted To:



KOLKATA PORT TRUST

Haldia Dock Complex Haldia Townahip, Haldia

Distt: PurbaMedinpur (West Bengal)

Prepared by:



EKO PRO ENGINEERS PYT LTD

32/41, South Side of GT Road UPSIDC Industrial Area, Ghaziabad (U.P) 201009

Purnima Chauhan (Technical Manager)

Amit Saxena (Quality Manager)







EKO PRO ENGINEERS PVT. LT

Environmental Consultants and Analytical Laboratory

(An ISO 9001:2008 Certified Company)

Office & Laboratory: 32/41, South Side of G. T. Road, UPSIDC Industrial Area, Ghaziabad - 201 009 (Delhi-NCR) INDIA. Contact No.: 9711159210, 9711159427, SMS/Whatsapp No.: 9711163422; E-mail: email@ekopro.in, ekoproengineers@gmail.com, website: www.ekopro.in

CONTENT

1. Summary

2. Ambient Air Quality

- 2.1 Selection of Monitoring Station
- 2.2 Sampling Methodology and Parameter Selection
- 2.3 Sampling and Analysis Technique
- 2.4 Duration of Sampling
- 2.5 Analytical Results and Interpretation
- 2.6 Air Quality Monitoring Site Photograph

3. Ambient Noise Quality

- 3.1 Selection of Monitoring Station
- 3.2 Sampling Methodology
- 3.3 Analysis Technique
- 3.4 Analytical Result and Interpretation

4. Marine Water Quality: Physico-chemical analysis

- 4.1 Selection of Monitoring Station
- 4.2 Sampling Methodology
- 4.3 Analysis Technique
- 4.4 Analytical Results and Interpretation

5. Marine Biological Analysis

6. Marine Sediment Quality: Physico-Chemical Parameter

- 6.1 Selection of Monitoring Station
- 6.2 Sampling Methodology
- 6.3 Analysis Technique
- 6.4 Analytical Results and Interpretation

7. Marine Sediment Quality: Biological Parameter

8. Green Belt Study

- 8.1 Selection of Monitoring Station
- 8.2 Sampling Methodology
- 8.3 Analysis Technique
- 8.4 Analytical Results and Interpretation

9. Conclusion







Environmental Consultants and Analytical Laboratory

(An ISO 9001:2008 Certified Company)

Office & Laboratory: 32/41, South Side of G. T. Road, UPSIDC Industrial Area, Ghaziabad - 201 009 (Delhi-NCR) INDIA. Contact No.: 9711159210, 9711159427, SMS/Whatsapp No.: 9711163422; E-mail: email@ekopro.in, ekoproengineers@gmail.com, website: www.ekopro.in

1. Summary

Kolkata Port Trust, Haldia Dock Complexhasawardedtheprojecttitled POST PROJECT MONITORING OF DIFFERENT ENVIRONMENTAL PARAMETERS UNDER HALDIA DOCK COMPLEX, HALDIA" to M/s. Eko Pro Engineers Private Limited, Ghaziabad vide work order No. I&CF/IZ&R/T/296/702 dated 10.10.2019.

The main objective of environmental Monitoring is to take the environmental observations, inside and outside the Dock complex.

A comprehensive environmental monitoring program has been planned to monitor data for the Yearly period of October 2019 - December 2019. The monitored data of Ambient Air Quality, Fugitive Emission, Ambient Noise Quality, Marine Water Quality, Sediment Quality and green belt study in an around Haldia Dock complex.

In this study, multiple and periodic sampling has been carried out for Ambient air Quality. The frequency of Air monitoring is followed twice a week for a season.

Ambient Noise monitoring is followed once in month i.e. Oct- Dec 2019. The observations of total twelve locations were taken.

Marine Water quality samples for Physico-Chemical Analysis and Biological Analysis are carried out once in season.

Marine Sediment Quality samples for physico-chemical analysis and biological analysisalso being carried out once as the frequency for the same is once in a season.

Green Belt Survey also been conducted in the Dock premises once in season.

Eko Pro Engineers Private Limited mobilized sampling team for conducting the Water, Noise, sediment and Air monitoring in Haldia Dock Complex.

All the work was carried out by team and submitted the samples in lab.

We are very thankful to the official staff of Dock complex to support us and make this successfully happen. A big support of official staff we had at site to get the study and sample collection job done and gave us such type of opportunity.

The results and interpretation of study and monitoring is follows







Environmental Consultants and Analytical Laboratory

(An ISO 9001:2008 Certified Company)

Office & Laboratory: 32/41, South Side of G. T. Road, UPSIDC Industrial Area, Ghaziabad - 201 009 (Delhi-NCR) INDIA. Contact No.: 9711159210, 9711159427, SMS/Whatsapp No.: 9711163422; E-mail: email@ekopro.in, ekoproengineers@gmail.com, website: www.ekopro.in

2. Ambient Air Quality

2.1 Selection of Monitoring Station

Ambient Air Quality Monitoring (AAQM) stations were set up at four locations with due consideration of meteorological conditions on synoptic basis, topography of the study area, representatives of regional background air quality for obtaining baseline and consultation with Halia Dock Complex officials. The monitoring locations are given in Table 2.1

Table 2.1: Monitoring Station of Ambient Air Quality (AAQ)

S.NO.	STATION CODE	LOCATION	LATITUDE	LONGITUDE
1	AAQ-1	Near MBC Jetty	22°01′01.07″N	88°04'06.56"E
2	AAQ-2	Top of Marine House	22°01′32.55″N	88°05′17.88″E
3	AAQ-3	Top of RZ Office	22°01′21.80″N	88°03'43.83"E
4	AAQ-4	Chrinjibpur Office	22°03′08.55″N	88°05'48.64"E







Environmental Consultants and Analytical Laboratory

(An ISO 9001:2008 Certified Company)

Office & Laboratory: 32/41, South Side of G. T. Road, UPSIDC Industrial Area, Ghaziabad - 201 009 (Delhi-NCR) INDIA. Contact No.: 9711159210, 9711159427, SMS/Whatsapp No.: 9711163422; E-mail: email@ekopro.in, ekoproengineers@gmail.com, website: www.ekopro.in



Figure 2.1 AAQ Location

2.2 Sampling Methodology and Parameter Selection

Ambient air quality monitoring has been carried out twice in each location during the study period (Post Monsoon-October to November). The baseline data of ambient air has been generated for the following parameters as mentioned below.

- SPM
- PM_{10}
- PM 2.5
- Sulphur-dioxide (SO₂)
- Oxides of Nitrogen (NO_x)
- Carbon monoxide (CO)

It was ensured that the equipment was placed at a height of at least 3 to 4 m above the ground level at each monitoring station, for negating the effects of wind-blown ground dust. The distance of the sampler from







EKO PRO ENGINEERS PVT. LTD.

Environmental Consultants and Analytical Laboratory

(An ISO 9001:2008 Certified Company)

Office & Laboratory: 32/41, South Side of G. T. Road, UPSIDC Industrial Area, Ghaziabad - 201 009 (Delhi-NCR) INDIA. Contact No.: 9711159210, 9711159427, SMS/Whatsapp No.: 9711163422; E-mail: email@ekopro.in, ekoproengineers@gmail.com, website: www.ekopro.in

any air flow obstacle i.e. buildings, walls, was more than two times the height of the obstacle. The equipment was placed at open space free from trees and vegetation which otherwise act as a sink of pollutants resulting in lower levels in monitoring results. Monitoring has been carried out as per the latest CPCB and MoEF guidelines and notifications.

2.3 Sampling and Analysis Technique

With a view to collecting the samples, Envirotech Make Calibrated Respirable Dust Samplers (SL No.-2757-DTL-2019 & 2054-DTE-2016) along with Gaseous attachment and Fine Particulate Matter (FPS-Instrument SL No.115-A-2018 & 892-DTL-2019) have been used. The RDS is capable of drawing air at a flow rate of 0.95 to 1.3 m³/min with very little pressure drop for RDS and FPS is designed to operate at an air flow rate of 1m³/hr. Filter papers (MGF 2000 and PTFE (46.2 dia)) were used for the collection of particulate matters and heavy metals. SO₂&NOx were collected by drawing air at a flow-rate of 0.5 liters per minute (lpm) through an absorbing solution for the duration of 24 hrs. Ammonia and ozone were collected drawing air flow rate of 1 liter per minute (lpm) for the duration of 1 hour. Sampling and analysis methodology adopted is given in Table 2.2 and National Ambient Air Quality Standards is given in Table 2.3.

Sl. No. **Parameter** Methodology Suspended Particulate Matter (SPM) Respirable Dust Sampler (Gravimetric method) 1 $(\mu g/m^3)$ Particulate Matter 10 (PM 10) (µg/m³) Respirable Dust Sampler (Gravimetric method) 2 Particulate Matter 2.5 (PM 2.5)APM 550 Fine Particulate Sampler (Gravimetric method) 3 $(\mu g/m^3)$ West and Gaeke Method Sulphur Dioxide SO₂ (µg/m³) 4 Oxides of Nitrogen (µg/m³) IS 5182, Part 6, Jacob & Hochheiser modified 5 IS 5182, Part 10, Non-dispersive Infrared Absorption Carbon monoxide (mg/m³) 6 method

Table 2.1: Sampling & Analysis Methodology

2.4 Duration of Sampling

The duration of sampling of fine particulate matter ($PM_{2.5}$), Respirable particulate matter (PM_{10}), SO_2 and NOx was each twenty four hourly continuous sampling per day and CO was sampled for eight hours continuous monitoring. The monitoring was conducted for two days in a week for one month in each quarter. The monitoring parameters and frequency of sampling are describe in tabular below.





Page **6** of **65**



EKO PRO ENGINEERS PVT. LTD.

Environmental Consultants and Analytical Laboratory

(An ISO 9001:2008 Certified Company)

Office & Laboratory: 32/41, South Side of G. T. Road, UPSIDC Industrial Area, Ghaziabad - 201 009 (Delhi-NCR) INDIA. Contact No.: 9711159210, 9711159427, SMS/Whatsapp No.: 9711163422; E-mail: email@ekopro.in, ekoproengineers@gmail.com, website: www.ekopro.in

Table- 2.3 Monitored Parameters and Frequency of Sampling

Parameters	Sampling Frequency
Fine Particulate Matter (PM _{2.5})	24 hourly sample twice a week for one months
Respirable Particulate Matter (PM ₁₀)	24 hourly sample twice a week for one months
Sulphur dioxide (SO ₂)	24 hourly sample twice a week for one months
Nitrogen dioxide (NO ₂)	24 hourly sample twice a week for one months
Carbon Monoxide (CO)	8 hourly samples twice a week for one months

Table 2.4: National Ambient Air Quality Standards

THE SHE SHE SHE SHE SHE SHE SHE	Concentration in µg/m³ except for CO in mg/m³						
Pollutant	Time	Industrial, Residential, Rural & other areas	Ecologically Sensitive area (Notified by Central Govt.)				
Sulphur Dioxide (μg/m³)	Annual Avg.* 24 hours**	50 80	20 80				
Annu 24 hour Dioxide (μ g/m³) Annu 25 hour Dioxide (μ g/m³) Annu 26 hour Dioxide (μ g/m³) Annu 27 hour Dioxide (μ g/m³) Annu 28 hour Dioxide (μ g/m³) Annu 29 hour Dioxide (μ g/m³) Annu 29 hour Dioxide (μ g/m³) Annu 29 hour Dioxide (μ g/m³) Annu 20 hour Dioxide (μ g/m³) Annu 20 hour Dioxide (μ g/m³) Annu 21 hour Dioxide (μ g/m³) Annu 22 hour Dioxide (μ g/m³) Annu 23 hour Dioxide (μ g/m³) Annu 24 hour Dioxide (μ g/m³) Annu 25 hour Dioxide (μ g/m³) Annu 26 hour Dioxide (μ g/m³) Annu 27 hour Dioxide (μ g/m³) Annu 28 hour Dioxide (μ g/m³) Annu 29 hour Dioxide (μ g/m³) Annu 29 hour Dioxide (μ g/m³) Annu 20 hour Dioxide (μ g/m³)	Annual Avg. 24 hours	40 80	30 80				
Carbon monoxide (mg/m³)	8 hours 1 hour	2 4	2 4				
PM10 (μg/m³)	Annual Avg. 24 hours	60 100	60 100				
PM2.5 (μg/m³)	Annual Avg. 24 hours	40 60	40 60				
Ozone O ₃ (μg/m³)	8 hourly 1 hourly	100 180	100 180				
Lead Pb (μg/m³)	Annual Avg. 24 hours	0.50 1	0.50 1				
Ammonia NH ₃ (μg/m ³)	Annual Avg. 24 hours	100 400	100 400				
Arsenic As (μg/m ³)	Annual Avg.	06	06				
Nickel Ni (ng/m³)	Annual Avg.	20	20				
Pyro Benzene (BaP) (ng/m³)	Annual Avg.	1	1				

Source: Gazette of India Notification, dated 16th Nov, 2009







EKO PRO ENGINEERS PVT. LT

Environmental Consultants and Analytical Laboratory

(An ISO 9001:2008 Certified Company)

Office & Laboratory: 32/41, South Side of G. T. Road, UPSIDC Industrial Area, Ghaziabad - 201 009 (Delhi-NCR) INDIA. Contact No.: 9711159210, 9711159427, SMS/Whatsapp No.: 9711163422; E-mail: email@ekopro.in, ekoproengineers@gmail.com, website: www.ekopro.in

2.5 Analytical Result

Table 2.5: Ambient Air Quality-1 (Near MBC Jetty)

	Parameters	AAQ – 1 Near MBC Jetty								
S.N o.		1st Round	2nd Round	3 rd Round	4th Round	5thRound	6th Round	7 th Round	8th Round	
0.		15.11.19	16.11.19	23.11.19	25.11.19	10.12.19	12.12.19	15.12.19	16.12.19	
i	PM ₁₀ (μg/m ³)	85.6	82.9	80.9	81.6	84.3	79.8	81.4	82.5	
ii	PM _{2.5} (μg/m ³)	46.5	48.3	48.6	50.8	49.7	47.9	48.2	49.8	
iii	SO ₂ (μg/m ³)	9.25	10.2	10.6	9.56	9.45	9.36	10.4	10.8	
iv	NO ₂ (μg/m ³)	23.4	26.2	21.5	19.3	22.3	24.3	25.3	23.9	
v	CO(mg/m ³	0.65	0.69	0.71	0.69	0.72	0.73	0.71	0.68	

Table 2.6: Ambient Air Quality-2 (Top of Marine House)

		AAQ – 2 Top of Marine House								
S.N o.	Parameters	1stRound	2nd Round	3 rd Round	4th Round	5 th Round	6th Round	7thRound	8th Round	
	2	19.11.19	22.11.19	24.11.19	28.11.19	30.11.19	03.12.19	08.12.19	10.12.19	
ino	PM ₁₀ (μg/m³)	92.3	94.2	90.4	89.4	88.3	89.5	91.7	89.1	
ii	PM _{2.5} (μg/m ³)	52.6	51.7	53.8	51.9	50.9	53.2	52.7	51.6	
iii	$SO_2(\mu g/m^3)$	12.2	13.5	13.8	12.6	13.9	12.5	12.8	13.6	
iv	NO ₂ (μg/m ³)	30.4	32.6	29.5	28.3	30.4	30.3	32.4	31.6	
v	CO(mg/m ³	0.86	0.96	0.86	0.86	0.94	0.88	0.87	0.86	





^{*} Annual Arithmetic Mean of minimum 104 measurements in a year at a particular site taken twice a week 24 hourly at uniform

st 24 hourly or 8 hourly or 01 hourly monitored values, as applicable shall be complied with 98% of the time in a year. 2% of the time they may exceed the limits but not on two consecutive days of monitoring



EKO PRO ENGINEERS PVT. LTD.

Environmental Consultants and Analytical Laboratory

(An ISO 9001:2008 Certified Company)

Office & Laboratory: 32/41, South Side of G. T. Road, UPSIDC Industrial Area, Ghaziabad - 201 009 (Delhi-NCR) INDIA. Contact No.: 9711159210, 9711159427, SMS/Whatsapp No.: 9711163422; E-mail: email@ekopro.in, ekoproengineers@gmail.com, website: www.ekopro.in

Table 2.7: Ambient Air Quality-3 (Top of RZ Office)

S.No.	Parameters	AAQ – 1 Top of RZ Office								
		1st Round 2nd Ro	2nd Round	The state of the s	4th Round 28.11.19	5thRound 30.11.19	6th Round 03.12.19	7 th Round 08.12.19	8th Round 10.12.19	
			22.11.19							
i	PM ₁₀ (μg/m ³)	84.6	85.9	81.7	84.9	89.3	80.7	82.6	84.3	
ii	PM _{2.5} (μg/m ³)	46.9	49.6	50.3	46.3	45.9	50.1	51.8	52.9	
iii	SO ₂ (μg/m ³)	8.36	9.26	8.36	9.12	9.58	10.2	9.36	9.14	
iv	$NO_2(\mu g/m^3)$	18.3	20.3	19.2	19.8	18.4	21.3	20.6	18.6	
v	CO(mg/m ³	0.56	0.62	0.65	0.62	0.63	0.59	0.58	0.62	

Table 2.8: Ambient Air Quality-4 (Chrinjibpur Office)

S.No.		AAQ – 4 Chrinjibpur Office										
	Parameters	1stRound	2nd Round	3 rd Round	4th Round	5 th Round	6th Round	7thRound	8th Round			
		13.11.19	14.11.19	20.11.19	21.11.19	05.12.19	06.12.19	15.12.19	16.12.19			
no interest	PM ₁₀ (μg/m³)	95.3	91.7	93.7	94.2	90.5	95.1	91.8	93.2			
ii	PM _{2.5} (μg/m ³)	55.9	52.7	57.3	52.9	54.3	54.9	52.8	55.8			
iii	$SO_2(\mu g/m^3)$	11.5	13.2	12.8	13.6	12.4	13.6	12.8	14.3			
iv	NO ₂ (μg/m ³)	32.5	33.6	32.5	31.6	30.4	32.8	31.2	32.4			
v	CO(mg/m ³	0.95	0.96	0.85	0.94	0.96	0.85	0.93	0.84			





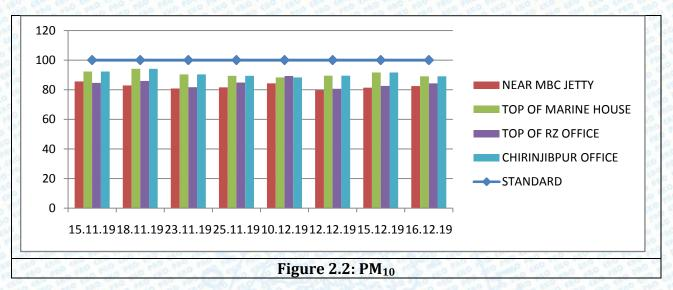


Environmental Consultants and Analytical Laboratory

(An ISO 9001:2008 Certified Company)

Office & Laboratory: 32/41, South Side of G. T. Road, UPSIDC Industrial Area, Ghaziabad - 201 009 (Delhi-NCR) INDIA. Contact No.: 9711159210, 9711159427, SMS/Whatsapp No.: 9711163422; E-mail: email@ekopro.in, ekoproengineers@gmail.com, website: www.ekopro.in

2.6 Interpretation



The PM₁₀ concentration varies between 79.8 μg/m³to 95.3 μg/m³during the study period (in post monsoon season October to December 2019). The results were compared with the National Ambient Air Quality Standards 2009. The values were found within the permissible limit. The various sources of air pollution are observed in the study area i.e. industrial, traffic, urban and rural activities.





Contact: +91 - 9810243870

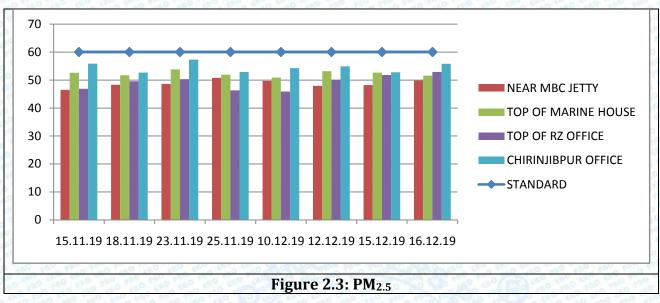


EKO PRO ENGINEERS PVT. LT

Environmental Consultants and Analytical Laboratory

(An ISO 9001:2008 Certified Company)

Office & Laboratory: 32/41, South Side of G. T. Road, UPSIDC Industrial Area, Ghaziabad - 201 009 (Delhi-NCR) INDIA. Contact No.: 9711159210, 9711159427, SMS/Whatsapp No.: 9711163422; E-mail: email@ekopro.in, ekoproengineers@gmail.com, website: www.ekopro.in



PM_{2.5} concentration varies between 45.9 μg/m³to 57.3 μg/m³in post monsoon season (October to December 2019). However, the levels for PM_{2.5}were found to be below the National Ambient Air Quality Standards (< 60μg/m³) of NAAQS: 2012. Populations subjected to long-term exposure to particulate matter has a significantly higher cardiovascular incident and mortality rate. Short-term acute exposures subtly increase the rate of cardiovascular events within days of a pollution spike.



The



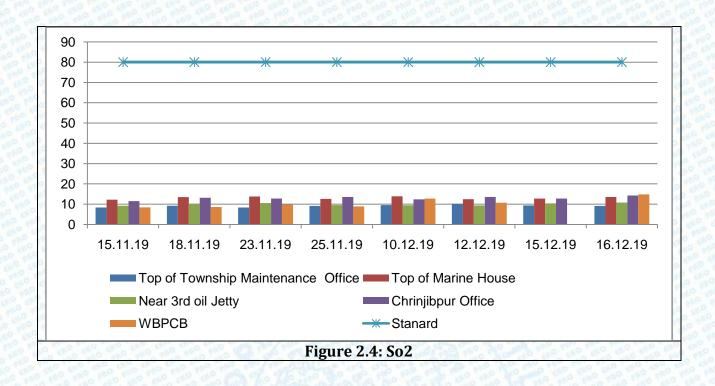


EKO PRO ENGINEERS PVT. LT

Environmental Consultants and Analytical Laboratory

(An ISO 9001:2008 Certified Company)

Office & Laboratory: 32/41, South Side of G. T. Road, UPSIDC Industrial Area, Ghaziabad - 201 009 (Delhi-NCR) INDIA. Contact No.: 9711159210, 9711159427, SMS/Whatsapp No.: 9711163422; E-mail: email@ekopro.in, ekoproengineers@gmail.com, website: www.ekopro.in



The SO₂ concentration varies between 8.36 μg/m³to 14.3 μg/m³during the study period (October to December 2019), which is far below that national ambient air quality standard (< 80µg/M3) of NAAQS: 2012. The source of SO₂ in the study area is mainly from burning fuels containing sulfur. Other anthropogenic sources are emissions from domestic burning and vehicles Exposure to sulfur dioxide in the ambient air has been associated with reduced lung function, increased incidence of respiratory symptoms and diseases, irritation of the eyes, nose, and throat.





Page 12 of 65

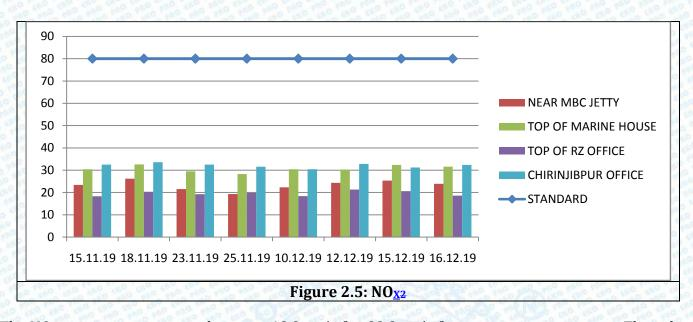


EKO PRO ENGINEERS PVT. LTD.

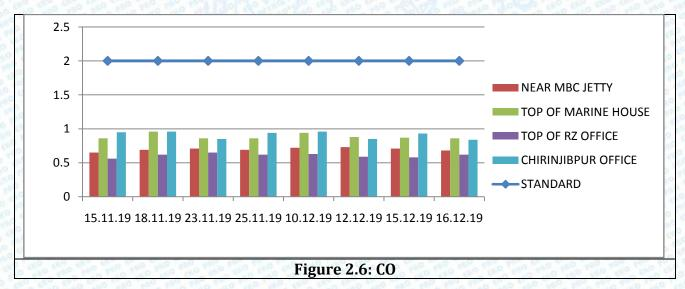
Environmental Consultants and Analytical Laboratory

(An ISO 9001:2008 Certified Company)

Office & Laboratory: 32/41, South Side of G. T. Road, UPSIDC Industrial Area, Ghaziabad - 201 009 (Delhi-NCR) INDIA. Contact No.: 9711159210, 9711159427, SMS/Whatsapp No.: 9711163422; E-mail: email@ekopro.in, ekoproengineers@gmail.com, website: www.ekopro.in



The NO_2 concentration varies between 18.3 $\mu g/m^3$ to 32.8 $\mu g/m^3$ in post monsoon season. The values of Nitrogen dioxide were found well below the NAAQ standard. The primary sources of NO_2 are motor vehicles, electric utilities, and other industrial and residential sourcesthat burn fuels. NO_2 is one of the main ingredients involved in the formation of ground level zone, which can trigger serious respiratory problems.







Page **13** of **65**

Contact: +91 - 9810243870



EKO PRO ENGINEERS PVT. LTD.

Environmental Consultants and Analytical Laboratory

(An ISO 9001:2008 Certified Company)

Office & Laboratory: 32/41, South Side of G. T. Road, UPSIDC Industrial Area, Ghaziabad - 201 009 (Delhi-NCR) INDIA. Contact No.: 9711159210, 9711159427, SMS/Whatsapp No.: 9711163422; E-mail: email@ekopro.in, ekoproengineers@gmail.com, website: www.ekopro.in

The CO concentration varies between 0.56 $\mu g/m^3$ to 0.96 $\mu g/m^3$ in post monsoon season. The values of CO were found well below the NAAQ standard.

2.7 Air Quality Monitoring Site Photograph



AAQ1: Near MBC Jetty



AAQ2: Top of Marine House









Page **14** of **65**



EKO PRO ENGINEERS PVT. LT

Environmental Consultants and Analytical Laboratory

(An ISO 9001:2008 Certified Company)

Office & Laboratory: 32/41, South Side of G. T. Road, UPSIDC Industrial Area, Ghaziabad - 201 009 (Delhi-NCR) INDIA. Contact No.: 9711159210, 9711159427, SMS/Whatsapp No.: 9711163422; E-mail: email@ekopro.in, ekoproengineers@gmail.com, website: www.ekopro.in

AAQ3: Top of RZ Office (Township)	AAQ4: Chrinjibpur Office	84.0
-----------------------------------	--------------------------	------

3. Ambient Noise Quality

3.1 Selection of Monitoring Station

Ambient Noise Quality Monitoring stations were set up at twelve locations for the period of October to December 2019. The monitoring station were setup by filed visit, identify the source noise, sensitive location of the site and official discussion with the Haldia Dock Complex officials. The monitoring locations are given in Table 3.1

Table 3.1: Monitoring Station of Ambient Noise Quality

S.NO	STATION CODE	LOCATION	LATITUDE	LONGITUDE
1 ****	NQ-1	Chrinjibpur OB Gate	22°03′08.89″N	88°05'47.98"E
2	NQ-2	GC Berth Main Gate	22°02′45.86″N	88°05′12.08″E
3	NQ-3	Jawahar Tower Main Gate	22°01′05.98″N	88°04′02.71″E
4	NQ-4	MBC Jetty / Floating Jetty	22°01′11.83″N	88°04'34.53"E
5	NQ-5	CJB Gate	22°03′01.71″N	88°05′53.14″E
6	NQ-6	Lock Gate	22°01′29.11″N	88°05'06.40"E
7	NQ-7	Marine House	22°01′31.80″N	88°05′17.26″E
8	NQ-8	Master Control	22°02′02.16″N	88°05'25.13"E
9	NQ-9	Port Hospital (Township)	22°01′25.96″N	88°03'44.03"E
10	NQ-10	Cluster 4/61 (Township)	22°01′06.30″N	88°03'38.53"E
11	NQ-11	DAV School (Township)	22°01′25.33″N	88°03'34.30"E
12	NQ-12	Gate No.4 (Township)	22°01′35.06″N	88°03′54.55″E







Environmental Consultants and Analytical Laboratory

(An ISO 9001:2008 Certified Company)

Office & Laboratory: 32/41, South Side of G. T. Road, UPSIDC Industrial Area, Ghaziabad - 201 009 (Delhi-NCR) INDIA. Contact No.: 9711159210, 9711159427, SMS/Whatsapp No.: 9711163422; E-mail: email@ekopro.in, ekoproengineers@gmail.com, website: www.ekopro.in



Figure 3.1 Ambient Noise Quality Location

3.2 Sampling Methodology and Parameter Selection

Noise monitoring has been carried out with using sound level meter ((HTC SL 1352) at monthly basis, in post monsoon season. (October - December, 2019). Noise level monitoring was carried out for 24 hours. Noise levels measured over a given period of time of interval, enable to describe scenario of noise using statistical techniques.

Leq (d) a)







Environmental Consultants and Analytical Laboratory

(An ISO 9001:2008 Certified Company)

Office & Laboratory: 32/41, South Side of G. T. Road, UPSIDC Industrial Area, Ghaziabad - 201 009 (Delhi-NCR) INDIA. Contact No.: 9711159210, 9711159427, SMS/Whatsapp No.: 9711163422; E-mail: email@ekopro.in, ekoproengineers@gmail.com, website: www.ekopro.in

b)	Leq(n)
c)	L10
d)	L50
e)	L90
f)	Lmax
g)	Lmin
h)	Ldn
i)	

- Lday: Average noise levels between 6.00 hrs to 22.00hrs
- Lnight: Average noise levels between 22.00 hrs to 6.00hrs.

3.3. Sampling Techniques with Standards

The HTC make sound level meter was used to record the sound data and the model number of used device is SL 1352 i.e. designed on the basis of "Type 2" professional requirements. The instrument has a frequency weighting of "A" type and allows the user to select Slow or Fast mode of measurement. A built-in Data Logger can record all the important Sound Level parameters in Non-Volatile Flash memory for 24 hours making detailed field data collection very simple. Each record contains the observation of each second, with the detailed data, L_{EO}, L_{MIN} and L_{MAX} and many others calculations also can be drawn. Sound Pressure Level and Sound Exposure Level (SEL) observed during the recording interval. A built-in Real Time Clock maintains a Date and Time stamp in the recorded data.

Noise survey is conducted in areas where noise exposure is likely to be maximum. Noise level refers to the level of sound. A noise survey involves measuring noise level at selected locations throughout an entire plant or sections to identify noisy areas. This is usually done with a sound level meter (SLM). A reasonably accurate sketch showing the locations of workers and noisy machines is drawn. Noise level measurements are taken at a suitable number of locations around the area. National Ambient Noise Quality Standards as per CPCB is given in Table 3.2 to compression with the observed results.

Table 3-2: Ambient Noise Quality Standards as per CPCB





Contact: +91 - 9810243870



EKO PRO ENGINEERS PVT. LTD.

Environmental Consultants and Analytical Laboratory

(An ISO 9001:2008 Certified Company)

Office & Laboratory: 32/41, South Side of G. T. Road, UPSIDC Industrial Area, Ghaziabad - 201 009 (Delhi-NCR) INDIA. Contact No.: 9711159210, 9711159427, SMS/Whatsapp No.: 9711163422; E-mail: email@ekopro.in, ekoproengineers@gmail.com, website: www.ekopro.in

Type of Avec	Limits in dB(A) Leq*						
Type of Area	Day Time	Night Time					
Industrial Area	75	70					
Commercial Area	65	55					
Residential Area	55	45					
Silence Zone	50	40					

^{*-}dB (A) Leq denotes the time weighted average of the level sound in decibels on scale A which is relatable to human hearing

Source: Pollution Control Acts, Rule and Notifications issued there under, by Pollution Control Law Series: PCLS/02/2006(Fifth Edition) of Central Pollution Control Board, January 2006, pp 926. Day and Night time shall mean from 6:00 a.m. to 10:00 p.m. and 10:00 p.m. to 6:00 a.m. respectively.

3.4 Analytical Result

Table 3.3: Location wise Noise Quality Results

S N	Para mete rs	NQ-1 Chrinjib pur OB Gate	NQ-2 GC Berth Main Gate	Main	NQ-4 MBC Jetty / Floating Jetty	NQ-5 CJB Gate	NQ-6 Lock Gate	NQ-7 Marine House	NQ-8 Master Control	NQ-9 Port Hospital Γownship	NQ- 10 Cluste r 4/61 (Tow nship)	NQ-11 DAV School (Town ship)	NQ-12 Gate no.4 (Towns hip)
1	Leq (d)	66.3	74.9	67.2	74.3	73.5	62.8	64.3	65.8	64.9	65.8	64.7	66.8
2	Leq(n	49.5	53.8	48.3	55.3	52.3	50.2	48.3	49.8	48.6	47.3	48.3	49.2
3	L10	65.3	73.1	66.3	73.1	72.4	61.4	62.9	64.3	63.2	64.8	63.9	65.1
4	L50	59.3	64.2	58.3	66.8	63.2	57.9	58.3	58.4	57.3	57.9	58.3	59.8
5	L90	51.6	54.9	50.4	56.9	52.9	52.3	50.1	51.8	49.8	49.7	50.4	51.3
6	Lmax	78.3	81.3	85.4	85.3	80.2	75.3	74.3	76.5	77.4	76.5	78.3	78.9
7	Lmin	40.3	45.2	41.6	43.5	43.1	42.3	40.6	39.8	41.2	38.6	39.5	41.7
8	Ldn	57.9	64.4	57.8	65.3	62.9	56.5	56.3	57.8	56.8	56.6	56.5	58.0





Page 18 of 65



Environmental Consultants and Analytical Laboratory

(An ISO 9001:2008 Certified Company)

Office & Laboratory: 32/41, South Side of G. T. Road, UPSIDC Industrial Area, Ghaziabad - 201 009 (Delhi-NCR) INDIA. Contact No.: 9711159210, 9711159427, SMS/Whatsapp No.: 9711163422; E-mail: email@ekopro.in, ekoproengineers@gmail.com, website: www.ekopro.in

3.5 Interpretation

In the study area, noise source was observed only by vehicular movement & construction activities. High wind velocity in the river front area is another major source for high sound level in the study area. Noise levels were observed below the CPCB standards for Ambient Noise Quality in day time &night time.

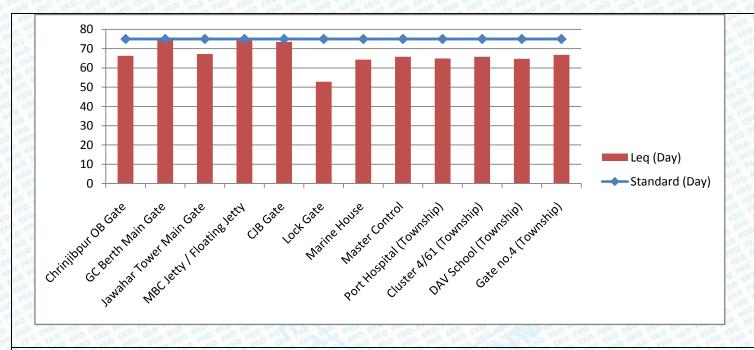


Fig:5 Noise Quality in Day Time



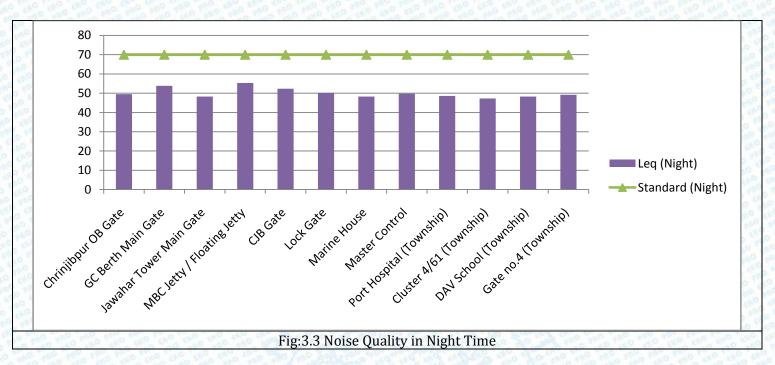




Environmental Consultants and Analytical Laboratory

(An ISO 9001:2008 Certified Company)

Office & Laboratory: 32/41, South Side of G. T. Road, UPSIDC Industrial Area, Ghaziabad - 201 009 (Delhi-NCR) INDIA. Contact No.: 9711159210, 9711159427, SMS/Whatsapp No.: 9711163422; E-mail: email@ekopro.in, ekoproengineers@gmail.com, website: www.ekopro.in



3.6 Noise Quality Monitoring Site Photograph







Page 20 of 65




EKO PRO ENGINEERS PVT. LTD.

Environmental Consultants and Analytical Laboratory

(An ISO 9001:2008 Certified Company)

Office & Laboratory: 32/41, South Side of G. T. Road, UPSIDC Industrial Area, Ghaziabad - 201 009 (Delhi-NCR) INDIA. Contact No.: 9711159210, 9711159427, SMS/Whatsapp No.: 9711163422; E-mail: email@ekopro.in, ekoproengineers@gmail.com, website: www.ekopro.in



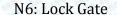




N4: MBC Jetty



N5: CJB gate







Page 21 of 65



EKO PRO ENGINEERS PVT. LTD.

Environmental Consultants and Analytical Laboratory

(An ISO 9001:2008 Certified Company)

Office & Laboratory: 32/41, South Side of G. T. Road, UPSIDC Industrial Area, Ghaziabad - 201 009 (Delhi-NCR) INDIA. Contact No.: 9711159210, 9711159427, SMS/Whatsapp No.: 9711163422; E-mail: email@ekopro.in, ekoproengineers@gmail.com, website: www.ekopro.in

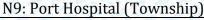




N7: Marine House









N10: Gate No. 4 (Township)







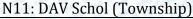
EKO PRO ENGINEERS PVT. LTD.

Environmental Consultants and Analytical Laboratory

(An ISO 9001:2008 Certified Company)

Office & Laboratory: 32/41, South Side of G. T. Road, UPSIDC Industrial Area, Ghaziabad - 201 009 (Delhi-NCR) INDIA. Contact No.: 9711159210, 9711159427, SMS/Whatsapp No.: 9711163422; E-mail: email@ekopro.in, ekoproengineers@gmail.com, website: www.ekopro.in







N12: Cluster 4 Quarter No 61

4. Water Quality

4.1 Selection of Monitoring Station

Water Quality Monitoring stations were set up at four locations. The monitoring stations were setup by filed visit, sensitive location of the site and official discussion with the Halia Dock Complex officials. The monitoring locations are given in Table 4.1

Table 4.1: Monitoring Station of Water Quality





Page 23 of 65



EKO PRO ENGINEERS

Environmental Consultants and Analytical Laboratory

(An ISO 9001:2008 Certified Company)

Office & Laboratory: 32/41, South Side of G. T. Road, UPSIDC Industrial Area, Ghaziabad - 201 009 (Delhi-NCR) INDIA. Contact No.: 9711159210, 9711159427, SMS/Whatsapp No.: 9711163422; E-mail: email@ekopro.in, ekoproengineers@gmail.com, website: www.ekopro.in

S.No	STATION CODE	LOCATION	LATITUDE	LONGITUDE
1	WQ-1	Near 1st Oil Jetty	22°01′55.32″N	88°06'03.16"E
2	WQ-2	Near 2nd Oil Jetty	22°01′43.42″N	88°05'50.88"E
3	WQ-3	Near 3rd Oil Jetty	22°01′02.13″N	88°04'32.26"E
4	WQ-4	Near Lock Gate	22°01′19.59″N	88°05′11.12″E

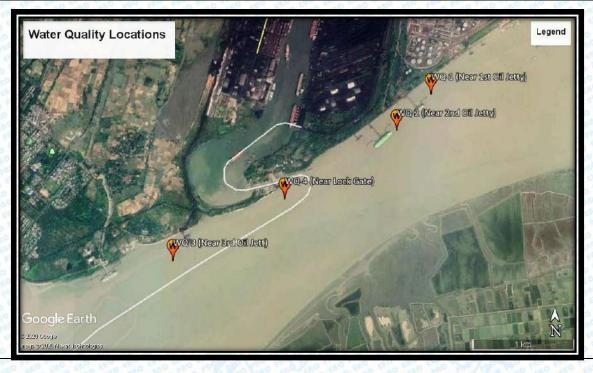


Figure 4.1 Water Quality Location

4.2 Sampling Methodology and Parameter Selection

The parameter selections for the marine sediment quality are described below.

A. Physio-Chemical Parameters

- Colour
- **Turbidity**
- Electrical Conductivity (EC)







Environmental Consultants and Analytical Laboratory

(An ISO 9001:2008 Certified Company)

Office & Laboratory: 32/41, South Side of G. T. Road, UPSIDC Industrial Area, Ghaziabad - 201 009 (Delhi-NCR) INDIA. Contact No.: 9711159210, 9711159427, SMS/Whatsapp No.: 9711163422; E-mail: email@ekopro.in, ekoproengineers@gmail.com, website: www.ekopro.in

- Total Dissolve Solids (TDS)
- Total Suspended Solid (TSS)
- Floating matters
- Oil & Grease
- Petroleum Hydrocarbons
- Salinity
- Alkalinity as CaCO₃
- Total Hardness as CaCO₃
- Calcium as Ca
- Magnesium as Mg
- Sodium as Na
- Potassium as K
- Chloride as Cl
- Sulphate as SO₄
- Nitrate as NO₃
- Flouride as F
- Phenolic compound as C₆H₅OH
- Cyanide
- Aluminium
- Arsenic
- Cadmium
- Chromium as Cr+6
- Iron
- Copper
- Lead
- Manganese
- Mercury
- Zinc
- Dissolve Oxygen
- BOD, 27°C 3 days
- COD
- Total coliforms

B. Biological Parameters

Phytoplankton





Page **25** of **65**



EKO PRO ENGINEERS

Environmental Consultants and Analytical Laboratory

(An ISO 9001:2008 Certified Company)

Office & Laboratory: 32/41, South Side of G. T. Road, UPSIDC Industrial Area, Ghaziabad - 201 009 (Delhi-NCR) INDIA. Contact No.: 9711159210, 9711159427, SMS/Whatsapp No.: 9711163422; E-mail: email@ekopro.in, ekoproengineers@gmail.com, website: www.ekopro.in

- Zooplankton
- **Shell Fishes**
- Fin Fishes
- Chlorophyll Content
- **Gross Primary Productivity**
- **Net Primary Productivity**
- Community Respiration

Marine water samples shall be collected at the rate of 2 samples per location (one sample at surface i.e. 0.3 meter depth and another sample form bottom (6 meter to 16 meter depth). Sampling for Marine water quality shall be conducted inside the protected water i.e., within break waters. The analysis of marine water for physico-chemical parameters as per the procedures specified in Standard Methods for the Examination of Water and Wastewater published by American Public Health Association (APHA) and Lab SOP-W/66. Samples for physico-chemical analysis were collected in polyethylene and glass bottle and preserved as per standard procedure. Samples collected for metal content were acidified with 1ml HNO₃. Samples for bacteriological analysis were collected in sterilized bottles. The details sample collection procedures are described in below.







Environmental Consultants and Analytical Laboratory

(An ISO 9001:2008 Certified Company)

Office & Laboratory: 32/41, South Side of G. T. Road, UPSIDC Industrial Area, Ghaziabad - 201 009 (Delhi-NCR) INDIA. Contact No.: 9711159210, 9711159427, SMS/Whatsapp No.: 9711163422; E-mail: email@ekopro.in, ekoproengineers@gmail.com, website: www.ekopro.in

Table 4.2: Sample Collection Procedure

S.No	Parameter	Sample collection	Sample Size	Storage/ Preservation
1	pH, EC, TDS	Grab sampling Plastic container	50 ml	On site analysis
2	Other Physico- Chemical Parametrs	Grab sampling Plastic glass container	b sampling 2000 ml As	
3	Oil & Grease	Wide mouth glass container	e mouth glass container 500 ml	
5	Cyanide	Grab sampling glass container	500 ml	As per SOP
6	BOD	Grab sampling glass container	1000 ml	Cooling between 2 to 5 degree
7	COD	Grab sampling plastic container	100 ml	Add HNO3 to pH <2
8	Heavy Metals	Glass rinsed with 1+1 HNO ₃	500 ml	HNO ₃ to pH>2; Grab sample; 6 months
9	Biological Sample	Sterilized plastic container	500 ml	As per SOP

Plankton

Plankton samples were collected from the surface waters of the study areas by towing a plankton net (mouth diameter 0.35 m) made of bolting silk (No.25 mesh size 48 μ m) for half an hour. These samples were preserved in 5% neutralized formalin and used for qualitative analysis. For the quantitative analysis of phytoplankton, the settling method described by Sukhanovo (1978) was adopted. Numerical plankton analysis was carried out using Utermohl's inverted plankton microscope

4.3 Analysis Technique

The analysis techniques were followed by Standard Methods for the Examination of Water and Wastewater published by American Public Health Association (APHA) and Lab SOP-W/66. After the analysis the results were compared as per the SW Class IV (CPCB). The instrument used for the above mention parameters are given below.







Environmental Consultants and Analytical Laboratory

(An ISO 9001:2008 Certified Company)

Office & Laboratory: 32/41, South Side of G. T. Road, UPSIDC Industrial Area, Ghaziabad - 201 009 (Delhi-NCR) INDIA. Contact No.: 9711159210, 9711159427, SMS/Whatsapp No.: 9711163422; E-mail: email@ekopro.in, ekoproengineers@gmail.com, website: www.ekopro.in

Table 4.3: Instrument Used

S. No.	Parameters	Instrument Used		
1 1	pH	pH meter		
2	Turbidity	Nephelo Meter		
3	Conductivity (at 25°C)	Conductivity meter		
4	Total Dissolve Solids	Gravimetric		
5	Alkalinity as CaCO ₃	Titrimetric Method		
6	Total Hardness as CaCO ₃	TitrimetricMethod		
7	Calcium as Ca	Titrimetric Method		
8	Magnesium as Mg	Calculation		
9	Sodium	Flame Photometric		
10	Potassium	Flame Photometric		
11	Chloride as Cl	Argentometric		
12	Sulphate as SO ₄	Turbidimetric		
13	Nitrate as NO ₃	Spectro photometric		
14	Phosphate	Spectrophotometric		
15	Fluoride as F	Spectrophotometric		
16	Phenolic compound as C ₆ H ₅ OH	Spectrophotometric		
17	Cyanide	Spectrophotometric/Spot test		
18	Dissolve Oxygen	Winkler Method		
19	Oil & Grease	Gravimetric		
20	Heavy Metal	Induced Couple Plasma- Mass		
20	o no no ero ero mosto fro no no me Alleno	Spectro Meter (ICP-MS)		
21	Total Coliform	MPN Method		
22	Plankton Study	Microscope		

Onsite Parameter Analyses

pH, temperature and conductivity were analyzed at the time of sample collection. For dissolved oxygen, samples were collected in standard BOD bottle and fixed the oxygen by manganese oxide and alkaline iodide immediately after collection of the sample.







Environmental Consultants and Analytical Laboratory

(An ISO 9001:2008 Certified Company)

Office & Laboratory: 32/41, South Side of G. T. Road, UPSIDC Industrial Area, Ghaziabad - 201 009 (Delhi-NCR) INDIA. Contact No.: 9711159210, 9711159427, SMS/Whatsapp No.: 9711163422; E-mail: email@ekopro.in, ekoproengineers@gmail.com, website: www.ekopro.in

4.4Analytical Result and Interpretation

A. Physio-Chemical Parameters

S. No.	PARAMETERS	UOM	WQ-1 Near Ist Oil Jetty	WQ-2 Near 2 nd Oil Jetty	WQ-3 Near 3 rd Oil Jetty	WQ-4 Near Lock Gate	CPCB GUIDELINE (CLASS SW-
			19.12.19	19.12.19	19.12.19	19.12.19	IV)
THO SHO		C NO THO H	(0.3 Met	er Dept	h)	TO THE SEC PRO	THE PART PART THE
1	Colour	Haze n	50	60	60	70	No visible colour
2	Turbidity	NTU	460	476	420	430	0 100 00 00 00 00 00 00 00 00 00 00 00 0
3	рН	THE PARTY OF	7.87	7.91	7.98	7.99	6.5-9.0
4	Conductivity	μs/cm	4914	5180	7133	5157	10 10 10 10 H
5	Total Dissolved Soild	mg/l	3452	3620	4636	3760	
6	Total Suspended Soilds	mg/l	574	718	615	229	
7	Floating Matters	mg/l	0.2	0.25	0.2	0.2	10.0
8	Oil & Grease	mg/l	<4.0	<4.0	<4.0	<4.0	A STORES
9	Petroleum Hydrocarbons	mg/l	<0.01	<0.01	<0.01	<0.01	THE THE PART OF TH
10	Salinity	mg/l	4760	4962	6920	5018	THE THE STATE OF THE
11	Alkalinity as CaCO3	mg/l	148	149	140	144	
12	Total Hardness as CaCO3	mg/l	750	800	956	850	O THE OWN THE OWN



Ami Saxena (Quality Manager)

Page 29 of 65



EKO PRO ENGINEERS PVT. LTD.

Environmental Consultants and Analytical Laboratory

(An ISO 9001:2008 Certified Company)

Office & Laboratory: 32/41, South Side of G. T. Road, UPSIDC Industrial Area, Ghaziabad - 201 009 (Delhi-NCR) INDIA. Contact No.: 9711159210, 9711159427, SMS/Whatsapp No.: 9711163422; E-mail: email@ekopro.in, ekoproengineers@gmail.com, website: www.ekopro.in

13	Calcium as Ca	mg/l	90.1	70.1	80.5	70.2	CHO PHO ONO
14	Magnesium as Mg	mg/l	127.6	97.4	182.3	164	THE THE THE
15	Sodium as Na	mg/l	889	894	1169	872	THE THE THE
16	Potassium as K	mg/l	40	39.5	51.1	37.8	10 10 10 10 00 00 00 00 00 00 00 00 00 0
17	Chloride as Cl	mg/l	1759.5	1669.5	2299.3	1639.5	0 740 40 4
18	Sulphate as SO4 mg/l 278.1		273.3	423.9	279.6	O SHO ONO W	
19	Nitrate as NO3	mg/l	6.18	7.20	7.68	7.13	O SO STO STO
20	Flouride as F	mg/l	1.25	1.28	1.41	1.36	THO ON ONE
21	Phenolic Compound as C6H5OH	mg/l	<0.001	<0.001	<0.001	<0.001	
22	Cyanide	mg/l	Absent	Absent	Absent	Absent	TO THE PARTY
23	Aluminium	mg/l	26.35	34.6	47.18	32.47	NO THE PROPERTY OF
24	Arsenic	mg/l	0.016	0.011	0.034	0.096	0 100 100 100 100 100 100 100 100 100 1
25	Cadmium	mg/l	<0.005	<0.005	<0.005	<0.005	SHO THO SHO
26	Chromium as Cr+6	mg/l	<0.05	<0.05	<0.05	<0.05	
27	Iron	mg/l	26.35	31.15	35.86	17.26	O THO THO THE
28	Copper	mg/l	0.21	0.22	0.31	0.23	O THO THO SHE
29	Lead	mg/l	0.165	0.175	0.41	0.239	PRO PRO PRO
30	Mangnese	mg/l	1.36	1.2	1.62	1.069	THO PRO MO
31	Mercury	mg/l	<0.005	<0.005	<0.005	<0.005	NO 180 MO







EKO PRO ENGINEERS PVT. LTD.

Environmental Consultants and Analytical Laboratory

(An ISO 9001:2008 Certified Company)

Office & Laboratory: 32/41, South Side of G. T. Road, UPSIDC Industrial Area, Ghaziabad - 201 009 (Delhi-NCR) INDIA. Contact No.: 9711159210, 9711159427, SMS/Whatsapp No.: 9711163422; E-mail: email@ekopro.in, ekoproengineers@gmail.com, website: www.ekopro.in

32	Zinc	mg/l	2.14	0.94	2.97	2.51	CHO SHO SHO
33	Dissolve Oxygen	mg/l	4.8	4.5	5.1	5.0	3.0
34	BOD, 27°C 3 Days	mg/l	6.0	8.0	4.0	3.0	5.0
35	COD	mg/l	33.6	37.8	25.2	21.7	10 MO 10 M
36	Total Coliforms	MPN/1 00ml	1400	1300	1100	1400	0 140 140 140 140 140 140 140 140 140 14

In the physico -chemical analysis of the marine water quality from 0.3 meter depth, the pH variation was found from 7.87 to 7.99, Conductivity is found from 4914 µs/cm to 7133 µs/cm, Magnesium is found from 97.4. mg\l to 182.3 mg\l and Calcium is found from 72.1 mg\l to 90.1 mg\l.

S. No.	PARAMETERS	UOM	WQ-1 Near Ist Oil Jetty	WQ-2 Near 2 nd Oil Jetty	WQ-3 Near 3 rd Oil Jetty	WQ-4 Near Lock Gate 19.12.19	CPCB GUIDELINES (CLASS IV)
140.			19.12.19	19.12.19	19.12.19		
NO WO	AND THE PARTY OF T	THO THO THE	(7 Mete	er Depth)		THE WAS THE THE
1	Colour	Haze n	60	80	70	80	No visible colour
2	Turbidity	NTU	470	520	510	490	THO THE STATE OF
3	pH	NO THO THE	7.89	7.82	7.96	7.98	6.5-9.0
4	Conductivity	μs/cm	5163	5298	7536	5429	TO THE PROPERTY
5	Total Dissolved Soild	mg/l	3690	3790	4830	3970	THE
6	Total Suspended Soilds	mg/l	610	750	680	240	







EKO PRO ENGINEERS PVT. LTD.

Environmental Consultants and Analytical Laboratory

(An ISO 9001:2008 Certified Company)

Office & Laboratory: 32/41, South Side of G. T. Road, UPSIDC Industrial Area, Ghaziabad - 201 009 (Delhi-NCR) INDIA. Contact No.: 9711159210, 9711159427, SMS/Whatsapp No.: 9711163422; E-mail: email@ekopro.in, ekoproengineers@gmail.com, website: www.ekopro.in

7	Floating Matters	mg/l	0.3	0.4	0.4	0.45	10.0
8	Oil & Grease	mg/l	<4.0	<4.0	<4.0	<4.0	THO THO THE
9	Petroleum Hydrocarbons	mg/l	<0.01	<0.01	<0.01	<0.01	0 10 10 10 10 10 10 10 10 10 10 10 10 10
10	Salinity	mg/l	4930	5190	7340	5018	SHO SHO SH
11	Alkalinity as CaCO3	mg/l	160	152	144	150	STO MISO THE
12	as CaCO3		980	890	200 200 200 200 200 200 200 200 200 200		
13	Calcium as Ca	mg/l	95.8	74.1	95.8	75.8	0 10 000 000 000 000 000 000 000 000 00
14	Magnesium as Mg	mg/l	131.5	154.3	180.1	170.3	
15	Sodium as Na	mg/l	895	904	1120	893	0 180 MO
16	Potassium as K	mg/l	42	35.9	56.9	40.1	0 00 00 00
17	Chloride as Cl	mg/l	1850.5	1760.3	2360.9	1740.5	10 MO 10 MO
18	Sulphate as SO4	mg/l	285.6	290.5	460.8	299.5	ALO SHO SHO
19	Nitrate as NO3	mg/l	7.23	8.25	8.69	9.14	THO THO THO
20	Flouride as F	mg/l	1.65	1.98	1.45	1.98	NO SHO MA
21	Phenolic Compound as C6H5OH	mg/l	<0.001	<0.001	<0.001	<0.001	
22	Cyanide	mg/l	Absent	Absent	Absent	Absent	0 100 100
23	Aluminium	mg/l	29.58	36.9	49.5	36.7	980 PKO P







EKO PRO ENGINEERS PVT. LTD.

Environmental Consultants and Analytical Laboratory

(An ISO 9001:2008 Certified Company)

Office & Laboratory: 32/41, South Side of G. T. Road, UPSIDC Industrial Area, Ghaziabad - 201 009 (Delhi-NCR) INDIA. Contact No.: 9711159210, 9711159427, SMS/Whatsapp No.: 9711163422; E-mail: email@ekopro.in, ekoproengineers@gmail.com, website: www.ekopro.in

24	Arsenic	mg/l	0.019	0.015	0.042	0.098	CHO CHO
25	Cadmium	mg/l	<0.005	<0.005	<0.005	<0.005	THO THO THE
26	Chromium as Cr+6	mg/l	<0.05	<0.05	<0.05	<0.05	THE STATE
27	Iron	mg/l	28.69	35.24	38.69	19.58	THE PROPERTY OF
28	Copper	mg/l	0.25	0.29	0.36	0.29	PEC SHO OF
29	Lead	mg/l	0.198	0.189	0.425	0.369	CHO PHO PHO
30	Manganese	mg/l	1.45	1.36	2.45	1.39	NO THO THO
31	Mercury	mg/l	<0.005	<0.005	<0.005	<0.005	0 10 10
32	Zinc	mg/l	3.24	0.98	3.24	2.39	100 100 000 000 000 000 000 000 000 000
33	Dissolve Oxygen	mg/l	4.5	4.2	5.0	4.9	3.0
34	BOD, 27°C 3 Days	mg/l	6.3	9.0	5.0	4.5	5.0
35	COD	mg/l	35.9	40.9	28.9	25.7	O PRO CHO
36	Total Coliforms	MPN/1 00ml	1600	1400	1200	1600	ello ello

In the physico –chemical analysis of the marine water quality from 7 meter depth, the pH variation was found from 7.89 to 7.98, Conductivity is found from 5163 μ s/cm to 7536 μ s/cm, Magnesium is found from 131.5 mg\l to 180.1mg\l and Calcium is found from 74.1 mg\l to 95.8 mg\l.







EKO PRO ENGINEERS PVT. LTD.

Environmental Consultants and Analytical Laboratory

(An ISO 9001:2008 Certified Company)

Office & Laboratory: 32/41, South Side of G. T. Road, UPSIDC Industrial Area, Ghaziabad - 201 009 (Delhi-NCR) INDIA. Contact No.: 9711159210, 9711159427, SMS/Whatsapp No.: 9711163422; E-mail: email@ekopro.in, ekoproengineers@gmail.com, website: www.ekopro.in

5. Marine Biological Parameters

S.NO.		PARAMETERS	UOM	WQ-1 Near Ist Oil Jetty	WQ-2 Near 2 nd Oil Jetty	WQ-3 Near 3 rd Oil Jetty	WQ-4 Near Lock Gate				
				19.12.19	19.12.19	19.12.19	19.12.19				
1 10 0 00 00 00 00 00 00 00 00 00 00 00	Phytoplankton										
	1	Coscinodiscuscentralis	Cells/l	1076	1275	1293	2618				
	2	Dinophysiscaudata	Cells/l	1064	1084	880	O HO HO HO				
	3	Odontellaaurita	Cells/l	310	708	454	880				
	4	Triceratiumbroeckii	Cells/l	740	1100	700 TO TO TO	620				
	5	Cerataulinapelagica	Cells/l	920	460	520	198				
	6	Hemiaulussinensis	Cells/l	182	THE THE THE	150	281				
	7	Ceratiumsp	Cells/l	1100	910	1048	880				
	8	Guinardiastriata	Cells/l	1237	840	950	460				
	9	Coscinodiscuswailesii	Cells/l	10 mg - 10 mg	750	880	776				
	10	Lauderiaannulata	Cells/l	1100	589	A MICE AND SHOP AND					
	11	Achnanthessp	Cells/l	916	480	660	550				
	12	Striatellaunipunctata	Cells/l	740	660	520	420				
	13	Rhizosoleniasp	Cells/l	225	182	199	320				







EKO PRO ENGINEERS PVT. LTD.

Environmental Consultants and Analytical Laboratory

(An ISO 9001:2008 Certified Company)

Office & Laboratory: 32/41, South Side of G. T. Road, UPSIDC Industrial Area, Ghaziabad - 201 009 (Delhi-NCR) INDIA. Contact No.: 9711159210, 9711159427, SMS/Whatsapp No.: 9711163422; E-mail: email@ekopro.in, ekoproengineers@gmail.com, website: www.ekopro.in

2	Zooj	plankton	TO THO THO THO	THE SHE SHE SHE	THE NO SEC.	No standard and	SHO SHO SHO SHO
	1	Parvocalanussp	Org./m³	160	150	114	182
	2	Centropagesorsini	Org./m³	180	140	159	206
	3	Oithona nana	Org./m³	210	40	88	114
	4	Oithonasp	Org./m³	115	118	216	THE STATE OF THE S
	5	Mysis larvae	Org./m³	40	THE THE THE	22	15
	6	Oikopleura larvae	Org./m ³	120	100	90	101
	7	Oithonaplumifera	Org./m³	150	117	95	80
	8	Centropagessp	Org./m³	170	153	119	110
	9	Copepod nauplii	Org./m³		152	180	150
	10	T.	Org./m³	136 144 65	150	95 119 - 98	100
	11		Org./m³		186		132
	12	Tintinnopsissp	Org./m³		89		75
	13	Calanopiasp	Org./m ³	115			76
	14	Temoraturbinata	Org./m³	122	167	154	
	15	Pseudodiaptomussp	Org./m³	NX-12	78	87	93
3	Shel	l Fishes (No Shrimps	and Crabs w	vere found)	TO THE THE WO	THE SHE SHE	THE WOOD IN
4	Fin l	Fishes	TO THE THE INC	Not found	Not found	Not found	Not found
5	Chlo	prophyll Content	AND THE PARTY	Not found	Not found	Not found	Not found
6	Ligh	t Penetration	SHO THO THO	Not found	Not found	Not found	Not found





Page **35** of **65**



EKO PRO ENGINEERS

Environmental Consultants and Analytical Laboratory

(An ISO 9001:2008 Certified Company)

Office & Laboratory: 32/41, South Side of G. T. Road, UPSIDC Industrial Area, Ghaziabad - 201 009 (Delhi-NCR) INDIA. Contact No.: 9711159210, 9711159427, SMS/Whatsapp No.: 9711163422; E-mail: email@ekopro.in, ekoproengineers@gmail.com, website: www.ekopro.in

7	Gross Primary Productivity		Not found	Not found	Not found	Not found
8	Net Primary Productivity		Not found	Not found	Not found	Not found
9	Community Repiration	SHO SHO SHO	Not found	Not found	Not found	Not found

4.5 Interpretation

A total number of 13 Phytoplankton species were found, out of which the higher number of Phytoplankton is Coscinodiscus centrails and the lowest number of Phytoplankton is Hemiaulus sinensis.

On the other hand, total 15 species were found of Zooplankton, out of which the higher number of Zooplankton is Oithona sp and the lowest number of Zooplankton is Mysis larvae.

No shellfishes and fin fishes were recorded during the marine biological survey carried out in the study area.

In addition, along with the above, some parameters also were not found i.e. shown in table.

6.Marine Sediment Quality

6.1 Selection of Monitoring Station

Sediment Quality Monitoring stations were set up at four locations. The monitoring stations were setup by filed visit, sensitive location of the site and official discussion with the Haldia Dock Complex officials. The monitoring locations are given in **Table 3.1**

Wate	r Quality Loc	ation	SO THE THE THE THE THE THE	THE THE PART OF TH
1	S 1	Near 1st Oil Jetty	22° 1'55.63"N	88° 5'58.27"E
2	S 2	Near 2 nd Oil Jetty	22° 1'46.05"N	88° 5'43.49"E
3	S 3	Near 3 rd Oil Jetty	22° 1'03.26"N	88° 4'25.38"E
4	S 4	Near Lock Gate	22° 1'20.72"N	88° 5'06.04"E







EKO PRO ENGINEERS

Environmental Consultants and Analytical Laboratory

(An ISO 9001:2008 Certified Company)

Office & Laboratory: 32/41, South Side of G. T. Road, UPSIDC Industrial Area, Ghaziabad - 201 009 (Delhi-NCR) INDIA. Contact No.: 9711159210, 9711159427, SMS/Whatsapp No.: 9711163422; E-mail: email@ekopro.in, ekoproengineers@gmail.com, website: www.ekopro.in



Figure 5.1 Sediment Quality Location

6.2 Sampling Methodology and Parameter Selection

The samples were collected and analyzed as per the procedures specified in Standard existing procedure. Sediment samples are collected as grab sampling procedure. The samples were collected using a Petersen grab sampler from bottom of the river. The collected samples were taken by a fresh plastic container and marked the lab code for physico-chemical analysis. The samples were taken into the laboratory and dry in normal temperature...







EKO PRO ENGINEERS

Environmental Consultants and Analytical Laboratory

(An ISO 9001:2008 Certified Company)

Office & Laboratory: 32/41, South Side of G. T. Road, UPSIDC Industrial Area, Ghaziabad - 201 009 (Delhi-NCR) INDIA. Contact No.: 9711159210, 9711159427, SMS/Whatsapp No.: 9711163422; E-mail: email@ekopro.in, ekoproengineers@gmail.com, website: www.ekopro.in

The biological analysis for microbenthic, meiobenthic and macrobenthic community structure, samples were also collected using a Petersen grab sampler and collected sample were taken in the sterilized plastic container.

The parameter selections for the marine sediment quality are described below.

C. Physio-Chemical Parameters

- **Texture**
- pH
- Sodium as Na
- Potassium as K
- Cadmium as Cd
- Copper as Cu
- Lead as Pb
- Zinc as Zn
- Magnesium as Mg
- Arsenic as As
- Phosphate as PO4
- Chloride as Cl
- Sulphate as SO4

D. Biological Parameters

- Meiobenthos
- Microbenthos
- Macrobenthos





Page 38 of 65



Environmental Consultants and Analytical Laboratory

(An ISO 9001:2008 Certified Company)

Office & Laboratory: 32/41, South Side of G. T. Road, UPSIDC Industrial Area, Ghaziabad - 201 009 (Delhi-NCR) INDIA. Contact No.: 9711159210, 9711159427, SMS/Whatsapp No.: 9711163422; E-mail: email@ekopro.in, ekoproengineers@gmail.com, website: www.ekopro.in

6.3 Analysis Technique

The samples were analyses in laboratory with the procedures of APHA 22^{nd} Edition and SOP (Standard Operating Procedure) of the Laboratory. For the biological analysis the collected wet sediment samples are sieved with varying mesh sizes for segregating the organisms. Macrobenthos are organisms which are retained in the sieve having mesh size between 0.5 and 1 mm. The term meiofauna loosely defines a group of organisms by their size, larger than microfauna but smaller than macrofauna, rather than a taxonomic grouping. In practice, that is organisms that can pass through a 1 mm mesh but will be retained by a 45 μ m mesh. Organisms below size of 45 μ m are regarded as microbenthos. The sieved organisms are then stained with Rose Bengal and sorted into different groups. The number of organisms in each grab sample is expressed in number per meter square.

6.4 Analytical Result

A. Physico-chemical Parameter

S.NO.	PARAMETERS	UOM	S-1 Near Ist Oil Jetty	S-2 Near 2 nd Oil Jetty	S-3 Near 3 rd Oil Jetty	S-4 Near Lock Gate
			19.12.19	19.12.19	19.12.19	19.12.19
1	Texture		Silty Clay	Silty Clay	Silty Clay	Silty Clay
2	pH	O TO PRO THO	7.12	7.62	7.57	7.88
3	Sodium as Na	mg/kg	982.0	1192.0	1210.0	1179.3
4	Potassium as K	mg/kg	516.0	818.0	820.0	791.4
5	Cadmium as Cd	mg/kg	<1.0	<1.0	<1.0	<1.0
6	Copper as Cu	mg/kg	<1.0	<1.0	<1.0	<1.0
7	Lead as Pb	mg/kg	<1.0	<1.0	<1.0	<1.0



Ami Saxena (Quality Manager)

Page **39** of **65**



EKO PRO ENGINEERS PVT. LTD.

Environmental Consultants and Analytical Laboratory

(An ISO 9001:2008 Certified Company)

Office & Laboratory: 32/41, South Side of G. T. Road, UPSIDC Industrial Area, Ghaziabad - 201 009 (Delhi-NCR) INDIA. Contact No.: 9711159210, 9711159427, SMS/Whatsapp No.: 9711163422; E-mail: email@ekopro.in, ekoproengineers@gmail.com, website: www.ekopro.in

8	Zinc as Zn	Mg/kg	2.86	2.70	2.90	2.13
9	Magnesium as Mg	Mg/kg	926.8	966.0	945.0	907.4
10	Arsenic as As	Mg/kg	<1.0	<1.0	<1.0	<1.0
11	Phosphate as PO4	Mg/kg	210.0	213.0	220.0	208.3
12	Chloride as Cl	Mg/kg	640.0	702.0	680.0	675.3
13	Sulphate as SO4	Mg/kg	320.4	348.8	332.7	307.7

7.0 Marine Sediment Quality-Biological Parameters

PHO PHO PHO		10 P/	WQ-1	WQ-2	WQ-3	WQ-4
S.NO.	PARAMETERS	UOM	Near Ist Oil Jetty	Near 2 nd Oil Jetty	Near 3 rd Oil Jetty	Near Lock Gate
			19.12.19	19.12.19	19.12.19	19.12.19
1	Meiobenthos	Org./1 0 m ²	NIL	NIL	NIL	NIL
2	Microbenthos	Org./1 0 m ²	NIL	NIL	NIL	NIL
3	Macrobethos	CO MO MO MO	ENV	100 MO 100 MO		
3.1	Capitellacapitata	Org./10 m ²	148	44	15	16
3.2	Neantheschingrighat tensis	Org./10 m ²	36	45	15	30
3.3	Ceratonereis sp.	Org./10 m ²	110	The state of the s	120	130





Page **40** of **65**



EKO PRO ENGINEERS PVT. LTD.

Environmental Consultants and Analytical Laboratory

(An ISO 9001:2008 Certified Company)

Office & Laboratory: 32/41, South Side of G. T. Road, UPSIDC Industrial Area, Ghaziabad - 201 009 (Delhi-NCR) INDIA. Contact No.: 9711159210, 9711159427, SMS/Whatsapp No.: 9711163422; E-mail: email@ekopro.in, ekoproengineers@gmail.com, website: www.ekopro.in

3.4	Nepthyspolybranchi a	Org./10 m ²	132	45	46	149
3.5	Perinereis sp.	Org./10 m ²	46	32	28	40
3.6	Notocirrusaustralis	Org./10 m ²	SEC SEC SEC SEC	164	56	THE PROPERTY OF THE PROPERTY O
3.7	Nereiscapensis	Org./10 m ²	99	15	66	151

6.5 Interpretation

As per the analysis of Biological parameters of Sediment quality, Meiobenthos and Microbenthos, both were found nil and Marcobenthos found with its 7 species i.e reported above in table







Environmental Consultants and Analytical Laboratory

(An ISO 9001:2008 Certified Company)

Office & Laboratory: 32/41, South Side of G. T. Road, UPSIDC Industrial Area, Ghaziabad - 201 009 (Delhi-NCR) INDIA. Contact No.: 9711159210, 9711159427, SMS/Whatsapp No.: 9711163422; E-mail: email@ekopro.in, ekoproengineers@gmail.com, website: www.ekopro.in

Sediment Quality Monitoring Site Photograph



S 1: Near 1st Oil Jetty



S 2: Near 2nd Oil Jetty



S 3: Near 3rd Oil Jetty



S 4: Near Lock Gate





Page **42** of **65**



EKO PRO ENGINEERS

Environmental Consultants and Analytical Laboratory

(An ISO 9001:2008 Certified Company)

Office & Laboratory: 32/41, South Side of G. T. Road, UPSIDC Industrial Area, Ghaziabad - 201 009 (Delhi-NCR) INDIA. Contact No.: 9711159210, 9711159427, SMS/Whatsapp No.: 9711163422; E-mail: email@ekopro.in, ekoproengineers@gmail.com, website: www.ekopro.in

8.0 Green Belt Survey

8.1 Selection of monitoring station

In the whole proposed project area, stratified random samples were taken to study intensively various ecological parameters so as to understand the ecological structure and functions of the study area. The project area is triangular one. It has been started from Haldia Port office to bank of Ganga River (Fig. 4 & 5). There are few offices, degraded area, waste land, paddy field and a small village within the study area. Most

of the area is blank. But there are thick vegetation near to the river and floating jetty. Four (4) study sites have been randomly selected throughout the proposed area (Table-1). Brief description of study sites are as follows.

Site - 1 - This site is on the bank of Ganga River and near to floating jetty. The bank road is planted by Arica palm. There is open land in parallel to the river. This area is covered by scrubby plants, one or two tress are seen here and there.



Site -II - This site is located beside Haldia Bhawan. A green patch is partly surrounded by a concrete wall. A small pond is within this area. Large tree like Eucalyptus sp. Bauhinia sp, Lagerostroemia sp. Etc. are available here. This area is dense and with shrubby plant like *Eupatorium odoratum* species.

Site -III - This site is located behind central garage. A small waste area is seen behind this garage. This area is water lagged. The dominant species of this area is Typha angustifolia. Beside this a mangrove fern like Acrostichium aurious is also seen. Another species such as Tamarix troupi, Callistemon sp. Casuarina equsetifolia, Delonix regia, Ficus glomerata etc. are also seen.

Site -IV - This is a road from township gate to floating jetty. Roadside plantation was both side of the road. One side by Swetenia macrophyla and other side is

Delonix regia. GBH of Swetenia macrophyla are varies from 39 cm to 126cm and heights are 4 to 6 m. whereas GBH of *Delonix regia* varies from 36to116cm and heights are 4 to 7m.









EKO PRO ENGINEERS PVT. LTD.

Environmental Consultants and Analytical Laboratory

(An ISO 9001:2008 Certified Company)

Office & Laboratory: 32/41, South Side of G. T. Road, UPSIDC Industrial Area, Ghaziabad - 201 009 (Delhi-NCR) INDIA. Contact No.: 9711159210, 9711159427, SMS/Whatsapp No.: 9711163422; E-mail: email@ekopro.in, ekoproengineers@gmail.com, website: www.ekopro.in









Page **44** of **65**



EKO PRO ENGINEERS

Environmental Consultants and Analytical Laboratory

(An ISO 9001:2008 Certified Company)

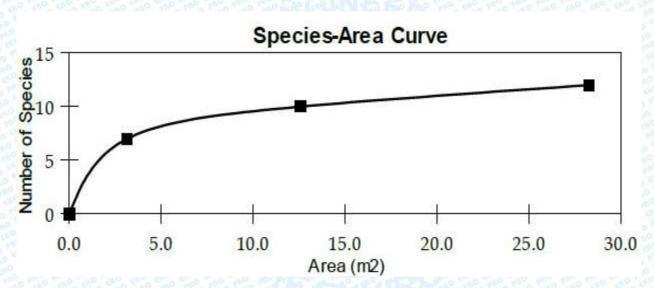
Office & Laboratory: 32/41, South Side of G. T. Road, UPSIDC Industrial Area, Ghaziabad - 201 009 (Delhi-NCR) INDIA. Contact No.: 9711159210, 9711159427, SMS/Whatsapp No.: 9711163422; E-mail: email@ekopro.in, ekoproengineers@gmail.com, website: www.ekopro.in

8.2 Sampling Methodology

The study of biodiversity in the study area includes the study of flora and qualitative and /or quantitative enumeration and their socio-ecological framework, but also the study of ecosystems and habitat characteristics, of which they are part. The scope of the study covers all these factors along with impact identification and or prediction and conservation measures.

8.3 Analysis Technique

1. Quantitative enumeration: The terrain of the proposed study site is flat so quadrate method is adopted for ecological study. The size of quadrate is determined by species-area curve as stated below.



In this case size of tree quadrate is determined 10m x 10m, for shrubs 5m x 5m and for herbs is 1m x 1m.

2. **Ecosystem diversity**: diversity of different habitats (Terrestrial, Aquatic and Ecotone zone) within this ecosystem and their habit characterization is done. Besides species listing other studies like phytosociology of plants in different habitats of the study area is done with the following tools. Habitats are treated separately while making such calculations).







EKO PRO ENGINEERS

Environmental Consultants and Analytical Laboratory

(An ISO 9001:2008 Certified Company)

Office & Laboratory: 32/41, South Side of G. T. Road, UPSIDC Industrial Area, Ghaziabad - 201 009 (Delhi-NCR) INDIA. Contact No.: 9711159210, 9711159427, SMS/Whatsapp No.: 9711163422; E-mail: email@ekopro.in, ekoproengineers@gmail.com, website: www.ekopro.in

Importance Value Index (IVI = Relative Density + Relative Dominance + Relative Frequency Relative Frequency (R F) = Frequency of a species x 100/ Total Frequency of all species Relative Dominance (R Dom) = Dominance of a species x 100/ Total dominance of all Species Relative Density (R Den) = Density of a species x 100/ Total Density of all species

Species Richness - Species richness is a measure of the number of species found in a sample. Since the larger the sample, the more species we would expect to find, the number of species is divided by the square root of the number of individuals in the sample. This particular measure of species richness is known as D, the Menhinick's index. D =

where s equals the number of different species represented in your sample, and N equals the total number of individual organisms in your sample.

Diversity Index - As a measure of species diversity, we will calculate the Shannon Wiener Diversity Index. It turns out that the mathematical relationships hold true whether one is dealing with molecules in solution or species in an ecological community.

 $H = \sum_{i} (pl) |ln pl|$

Where (pl) is the proportion of the total number of individuals in the population that are in species "l".

3. Identification and preservation of specimen - An intensive literature survey has been carried out for assemblage of existing information on various uses of the coastal plain and sand dune species at different parts of the coast of Midnapore. Each of the plant material has been assigned a field note books and documented as to Binomials with family, local name, part used and therapeutic uses, plant parts that were identified as useful in ethno-botany were collected, compressed, the voucher specimens have been collected and identified by referring to standard flora (Prain, 1903).







EKO PRO ENGINEERS

Environmental Consultants and Analytical Laboratory

(An ISO 9001:2008 Certified Company)

Office & Laboratory: 32/41, South Side of G. T. Road, UPSIDC Industrial Area, Ghaziabad - 201 009 (Delhi-NCR) INDIA. Contact No.: 9711159210, 9711159427, SMS/Whatsapp No.: 9711163422; E-mail: email@ekopro.in, ekoproengineers@gmail.com, website: www.ekopro.in

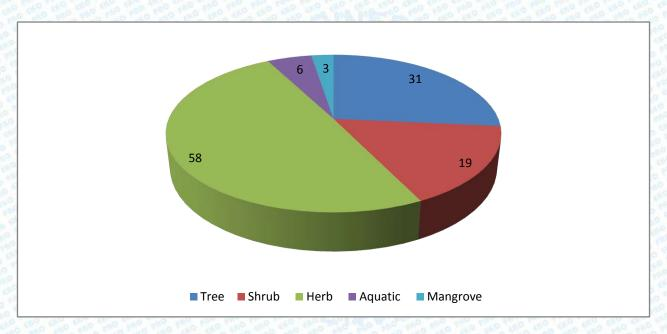
8.4 Analytical results and interpretation

Biodiversity Resources

Floral Diversity

The study area has 31 species of trees, 19 species of shrubs and 58 species of herbs (Table-3). There are also 6 aquatic and 3 mangrove species (Table-3D & 3E). Presence of 117 number of plant species (Fig.-1) within only a small part of Haldia Port area is highly diverse in its vegetation composition.

Fig.-1: Vegetation composition of study area



Presence of species like Enhydra fluctuans (Hincha), Marselia quadrifolia (Susni), Ipomoea carnea and Commelina benghalnensis (Kansira) etc shows that the ecotone zone in between the water body and the road is rich in diversity. The above-mentioned species are medicinally important and the first two species like E. fluctuans and M. quadrifolia are commercially important as these are considered as very precious herbs in Bengali kitchens. Species like *Eupatorium odoratum* is considered to be deadly invasive





EKO PRO ENGINEERS PVT. LTD.

Environmental Consultants and Analytical Laboratory

(An ISO 9001:2008 Certified Company)

Office & Laboratory: 32/41, South Side of G. T. Road, UPSIDC Industrial Area, Ghaziabad - 201 009 (Delhi-NCR) INDIA. Contact No.: 9711159210, 9711159427, SMS/Whatsapp No.: 9711163422; E-mail: email@ekopro.in, ekoproengineers@gmail.com, website: www.ekopro.in

and therefore needs to be controlled in general and not particularly for this project. The only way to



manage these species is increasing the frequency of indigenous species.

In the tree level species like *Albezia lebbek (Siris), Samania saman (Khiris), Borassus flabellifer (Tal), Cocos nucifera (narkel), Azadirachta indica (Neem), Mangifera indica* (Mango)etc. are commercially very important species. Species like *Ficus beghalensis,* and *Ficus religiosa* are considered to be "key stone" species as it provides shelter to many animal as well as plant species. During plantation and

rehabilitation work emphasis will be given on plantation of these species so as to compensate the loss to the ecosystem. Presence of a large number of *Roystonea regia* (Plam) is a very interesting aspect of the ecological setting of the study area. It is said that the plantation of this monocot tree species is works as soil binder in bank area. The ecological set up seems to be suitable for such plantation. Therefore, it is necessary to replicate this habitat at least with its structural components.

Importance Value Index (IVI) of trees

The IVI results show that within 17 species there are 6 (six) species having importance value more than 15. *Lagerostroemia perviflora* has the highest IVI (Table-4) followed by *Sweitenia macrophylla*. *Bauhinia purpuria* has the lowest IVI followed by *Delonix regia*, *Zizyphus jujube*, *Albizea procera*. Importance Value Index is a measure of how dominant a species is in the study area. Here Relative frequency, Relative density and Relative Abundance of the highest IVI value is the dominant species. A graphical presentation is followed of comparative importance values in given in Fig.-2.







EKO PRO ENGINEERS

Environmental Consultants and Analytical Laboratory

(An ISO 9001:2008 Certified Company)

Office & Laboratory: 32/41, South Side of G. T. Road, UPSIDC Industrial Area, Ghaziabad - 201 009 (Delhi-NCR) INDIA. Contact No.: 9711159210, 9711159427, SMS/Whatsapp No.: 9711163422; E-mail: email@ekopro.in, ekoproengineers@gmail.com, website: www.ekopro.in

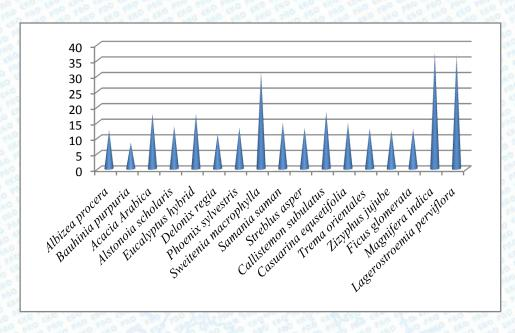


Fig.-2: IVI of tree species in the study area

Canopy cover – a 10m /2m rectangle is used for canopy percentage calculations. It has been found that canopy cover is varies from 5% to 30% throughout the study area.

Diversity Index

The Diversity Index (H') of tree species is 1.23. Shrub and herb diversity index are 1.47 and 1.51 respectively. Though there is dense vegetation near and within the township area but less vegetation is outside the township.

Some Important Ecological notes

Coastal morphology shows the natural structure which protects the coastal environment by absorbing energy from wind, tide and wave action. These species are playing a crucial role in protecting the coast from erosion and flooding (Desai, 2000). There are Ficus benghalnensis and Ficus religiosa. These are keystone species and, therefore support a lot of faunal species. Ecotone zone of the water body supports







EKO PRO ENGINEERS PVT. LTD.

Environmental Consultants and Analytical Laboratory

(An ISO 9001:2008 Certified Company)

Office & Laboratory: 32/41, South Side of G. T. Road, UPSIDC Industrial Area, Ghaziabad - 201 009 (Delhi-NCR) INDIA. Contact No.: 9711159210, 9711159427, SMS/Whatsapp No.: 9711163422; E-mail: email@ekopro.in, ekoproengineers@gmail.com, website: www.ekopro.in

like Cassia tora which in turn is a host plant for butterflies of different species. Swampy marshland behind the Central garage is an ideal habitat for birds, small mammals and reptiles like land monitors, otters etc.

ANNEXURES

TABLE-1: DETAILS OF DIFFERENT STUDY SITES FOR THE ASSESSMENT OF BIODIVERSITY AND ECOLOGICAL STUDY WITHIN HALDIA DOCK AREA.

Sl. No	Site No	Site details	GPS bearing
1,000	Site – I	The bank of Ganga River and near to floating jetty	22° 1/ 1// N / 88° 4/ 17// E
2	Site – II	Beside Haldia Bhawan	22º 1/33// N / 88º 4/52// E
3	Site – III	Behind central garage	22 ⁰ 1/ 22// N / 88 ⁰ 4/ 14// E
4	Site – IV	Road from township gate to floating jetty	22º 1/ 29// N / 88º 4/ 17// E







Environmental Consultants and Analytical Laboratory

(An ISO 9001:2008 Certified Company)

Office & Laboratory: 32/41, South Side of G. T. Road, UPSIDC Industrial Area, Ghaziabad - 201 009 (Delhi-NCR) INDIA. Contact No.: 9711159210, 9711159427, SMS/Whatsapp No.: 9711163422; E-mail: email@ekopro.in, ekoproengineers@gmail.com, website: www.ekopro.in

TABLE-2: DETAILS OF DIFFERENT STUDY SITES FOR THE ASSESSMENT OF BIODIVERSITY AND ECOLOGICAL STUDY WITHIN PROPOSED AREA.

Site - 1

Tree

Sl. No.	Name of species	GBH (in cm)	Height (in m)
1	Acacia arabica	28	5
2.	Samania saman	35	5

Shrub

Sl. No.	Name of species	No.
1	Clerodendron inflotunatum	15
2	Adhatoda vesica	6
3	Solanum xanthocarpon	2
4	Ipomoea batatas	6
5	Cassia alata	1
6	Datura stramonium	3

Herb

Sl. No.	Name of species	No.
100000000000000000000000000000000000000	Blumea lacera	13
2	Hemigraphis hirta	36
3	Cyanodon dactylon	96





Page **51** of **65**



Environmental Consultants and Analytical Laboratory

(An ISO 9001:2008 Certified Company)

Office & Laboratory: 32/41, South Side of G. T. Road, UPSIDC Industrial Area, Ghaziabad - 201 009 (Delhi-NCR) INDIA. Contact No.: 9711159210, 9711159427, SMS/Whatsapp No.: 9711163422; E-mail: email@ekopro.in, ekoproengineers@gmail.com, website: www.ekopro.in

Site-II

Tree

Sl. No.	Name of species	GBH (in cm)	Height (in m)
1	Bauhinia purpuria	34	5
2	Lagerostroemia perviflora	68	7
3	Eucalyptus hybrid	76	12
4	Eucalyptus hybrid	110	14
5	Callistemon subulatus	40	5
6	Casuarina equsetifolia	45	8

Shrub

Sl. No.	Name of species	No.
1	Clerodendron inflotunatum	1
2	Ventilago denticulate	1
3	Zizyphus oenopliea	1
4	Eupatorium odoratum	67

Herb

Sl. No.	Name of species	No.
1	Rungia pectinata	14
2	Hemigraphis hirta	18
3	Cyanodon dactylon	24
4	Vernonia ceneria	1





Page **52** of **65**



Environmental Consultants and Analytical Laboratory

(An ISO 9001:2008 Certified Company)

Office & Laboratory: 32/41, South Side of G. T. Road, UPSIDC Industrial Area, Ghaziabad - 201 009 (Delhi-NCR) INDIA. Contact No.: 9711159210, 9711159427, SMS/Whatsapp No.: 9711163422; E-mail: email@ekopro.in, ekoproengineers@gmail.com, website: www.ekopro.in

Site -III

Tree

Sl. No.	Name of species	GBH (in cm)	Height (in m)
1,000	Delonix regia	136	8
2	Delonix regia	96	9
3	Eucalyptus hybrid	70	9
4	Eucalyptus hybrid	110	14
5	Phoenix sylvestris	55	4

Shrub

Sl. No.	Name of species	No.
1 1000000	Clerodendron inflotunatum	15
2	Flacourtia indica	1

Herb

Sl. No.	Name of species	No.
1 10 00 00	Rungia pectinata	9
2	Blumea lacera	2
3	Desmodium triflorum	15
4	Cyperus rotundus	6
5	Cyanodon dactylon	5
6	Evolvulus alsenoides	13
7	Evolvulus numularius	4





Page **53** of **65**



Environmental Consultants and Analytical Laboratory

(An ISO 9001:2008 Certified Company)

Office & Laboratory: 32/41, South Side of G. T. Road, UPSIDC Industrial Area, Ghaziabad - 201 009 (Delhi-NCR) INDIA. Contact No.: 9711159210, 9711159427, SMS/Whatsapp No.: 9711163422; E-mail: email@ekopro.in, ekoproengineers@gmail.com, website: www.ekopro.in

Site -IV

This is a road from township gate to floating jetty. Roadside plantation was both side of the road. One side by Swetenia macrophyla and other side is Delonix regia. GBH of Swetenia macrophyla are varies from 39 cm to 126cm and heights are 4 to 6 m. whereas GBH of Delonix regia varies from 36to116cm and heights are 4 to 7m.

TABLE-3: PLANT SPECIES DIVERSITY IN THE STUDY AREA

Table-3A: Tree species

Sl. No.	Scientific name of Plants	Family
1	Acacia Arabica	fabaceae
2	Acacia auriculiformis	Fabaceae
3	Albizea procera	Fabaceae
4	Alstonia scholaris	Apocynaceae
5	Araucaria heterophylla	Araucariaceae
6	Azadirachta indica	Meliaceae
7	Bauhinia purpuria	Fabaceae
8	Borassus fabilifer	Arecaceae
9	Callistemon subulatus	Myrtaceae
10	Casuarina equsetifolia	Casuarinaceae
11	Cocos nucifera	Arecaceae
12	Dalbergia sissoo	Fabaceae







Environmental Consultants and Analytical Laboratory

(An ISO 9001:2008 Certified Company)

13	Delonix regia	Fabaceae
14	Eucalyptus hybrid	Myrtaceae
15	Eujenia jambolana	Myrtaceae
16	Ficus benghalensis	Moraceae
17	Ficus infectoria	Moraceae
18	Ficus religiosa	Moraceae
19	Lagerstromia perviflora	Lythraceae
20	Mangifera indica	Anacardiaceae
21	Mymusops elangi	Sapotaceae
22	Phoenix sylvestris	Arecaceae
23	Roystonea regia	Arecaceae
24	Samania saman	Fabaceae
25	Saraca asoca	Fabaceae
26	Streblus asper	Moraceae
27	Swietenia macrophylla	Meliaceae
28	Tabernaemonta divaricata	Apocynaceae
29	Techtona grandis	Lamiaceae
30	Trema orientales	Urticaceae
31	Zizyphus jujube	Rhamnaceae







Environmental Consultants and Analytical Laboratory

(An ISO 9001:2008 Certified Company)

Table-3B: Shrub species

Sl. No.	Scientific name of Plants	Family		
1	Adhatoda vesica	Acanthaceae		
2	Calotropis procera	Apocynaceae		
3	Cassia alata	Fabaceae		
4	Clerodendron infortunatum	Verbenaceae		
5	Datura metal	Solanaceae		
6	Eupatorium odoratum	Asteraceae		
7	Euphorbia nerrifolia	Euphorbiaceae		
8	Ficus hispida	Moraceae		
9	Flacourtia indica	Flacourtiacea		
10	Ipomoea batatas	Convolvulaceae		
11	Pedilanthus sp.	Euphorbiaceae		
12	Polyalthia cerasoides	Fabaceae		
13	Polygonum barbatum	Polygonaceae		
14	Ricinus communis	Euphorbiaceae		
15	Solanum xanthocarpon	Solanaceae		
16	Typha angustifolia	Typhaceae		
17	Ventilago denticulate	Rhamnaceae		







Environmental Consultants and Analytical Laboratory

(An ISO 9001:2008 Certified Company)

18	Vitex negundo	Verbenaceae
19	Zizyphus oenopliea	Rhamnaceae

Table-3C: Herb species

Sl. No.	Scientific name of Plants	Family	
1	Aerva aspera	Amaranthaceae	
2	Ageratum conyzoides	Asteraceae	
3	Alocasia esculanta	Liliaceae	
4	Alternanathera philoxeroides	Amaranthaceae	
5	Alternanathera sessiles	Amaranthaceae	
6	Amaranthus viridis	Amaranthaceae	
7	Andropogon aciculatus	Poaceae	
8	Blumea lacera	Asteraceae	
9	Boerhavia repens	Nyctaginaceae	
10	Brachiaria reptans	Poaceae	
11	Cassia tora	Malvaceae	
12	Centella asiatica	Apiaceae	
13	Chenopodium album	Chenopodiaceae	
14	Chrysopogon aciculatus	Poaceae	







Environmental Consultants and Analytical Laboratory

(An ISO 9001:2008 Certified Company)

15	Coccinia grandiflora	Cucurbitaceae		
16	Commelina benghalensis	Commelinaceae		
17	Commelina diffusa	Commelinaceae		
18	Croton bonplandianum	Euphorbiaceae		
19	Crozophora sp.	Euphorbiaceae		
20	Cuscuta reflexa	Cucutaceae		
21	Cyanodin dactylon	Poaceae		
22	Cyperus articulantus	Cyperaceae		
23	Cyperus corymbosus	Cyperaceae		
24	Cyperus difformis	Cyperaceae		
25	Cyperus distans	Cyperaceae		
26	Cyperus iria	Cyperaceae		
27	Cyperus kyllinga	Cyperaceae		
28	Cyperus rotundus	Cyperaceae		
26	Dactyloctenium egypticum	Poaceae		
30	Dentella repens	Rubiaceae		
31	Desmodium triflorum Fa			
32	Digitaria sanguinales	Poaceae		
33	Eclipta alba	Asteraceae		







Environmental Consultants and Analytical Laboratory

(An ISO 9001:2008 Certified Company)

34 Eclipta protrata		Asteraceae	
35	Eleusine indica	Poaceae	
36	Evolvulus alsenoides	Convolvulaceae	
37	Evolvulus numularius	Convolvulaceae	
38	Fimbristylis japonicum	Cyperaceae	
39	Grangea madaraspatana	Asteraceae	
40	Heliotropium indicum	Boraginaceae	
41	Hemigraphis hirta	Acanthaceae	
42	Hygrophila difformis	Acanthaceae	
43	Ipomoea aquatic	Convolvulaceae	
44	Mukia scabroides	Cucurbitaceae	
45	Murdania vaginata	Commelinaceae	
46	Oldenlandia corymbosa	Rubiaceae	
	Oxalis corniculata	Oxalidaceae	
48	Panicum paludosum	Poaceae	
49	Paspalidium punctatum	Poaceae	
50	Perotis indica	Poaceae	
51	Phyla nodiflora	Verbenaceae	
52	Polygonum barbetum	Polygonaceae	







Environmental Consultants and Analytical Laboratory

(An ISO 9001:2008 Certified Company)

53	Ruellia tuberose	Acanthaceae	
54	Rungia pectinata	Asteraceae	
55	Solanum nigram	Solanaceae	
56	Spilanthus acmella	Asteraceae	
57	Vernonia cineria	Asteraceae	
58	Wedelia chinensis	Asteraceae	

Table-3D: Aquatic species

Sl. No.	Scientific name of Plants	Family	
1	Colocasia esculentans	Araceae	
2	Eichorrnia crassipes	Pontederiaceae	
3	Enhydra fluctuans	Ateraceae	
4	Lemna perpusilla	Araceae	
5	Marsilea minuta	Marsileaceae	
6	Pistia stratiotes	Araceae	

Table-3E: Mangrove species

Sl. No.	Scientific name of Plants	Family	
1	Acanthus volubilis	Acanthaceae	







Environmental Consultants and Analytical Laboratory

(An ISO 9001:2008 Certified Company)

Office & Laboratory: 32/41, South Side of G. T. Road, UPSIDC Industrial Area, Ghaziabad - 201 009 (Delhi-NCR) INDIA. Contact No.: 9711159210, 9711159427, SMS/Whatsapp No.: 9711163422; E-mail: email@ekopro.in, ekoproengineers@gmail.com, website: www.ekopro.in

Acrostichium aureum	Pteridaceae	
Tamarix troupii	Tamaricaceae	
	CARLO ME THE THE THE THE THE THE	

TABLE - 4: IVI OF TREE SPECIES IN THE STUDY AREA

Sl. No.	Species	R Den	RF	R Dom.	IVI
1	Albizea procera	4.17	5.41	2.84	12.42
2	Bauhinia purpuria	2.78	5.41	0.28	8.47
3	Acacia Arabica	4.17	5.41	8.24	17.82
4	Alstonoia scholaris	4.17	5.41	4.19	13.77
5	Eucalyptus hybrid	4.17	5.41	8.24	17.82
6	Delonix regia	5.56	5.41	0.2	11.17
7	Phoenix sylvestris	4.17	5.41	3.65	13.23
8	Sweitenia macrophylla	5.17	6.41	19.59	31.17
9	Samania saman	6.95	2.70	5.25	14.9
10	Streblus asper	4.17	5.41	3.65	13.23
11	Callistemon subulatus	5.56	10.81	1.99	18.36
12	Casuarina equsetifolia	8.34	5.41	1.07	14.82
13	Trema orientales	6.95	5.41	0.7	13.06
14	Zizyphus jujube	8.34	2.70	1.36	12.4





Page **61** of **65**



Environmental Consultants and Analytical Laboratory

(An ISO 9001:2008 Certified Company)

Office & Laboratory: 32/41, South Side of G. T. Road, UPSIDC Industrial Area, Ghaziabad - 201 009 (Delhi-NCR) INDIA. Contact No.: 9711159210, 9711159427, SMS/Whatsapp No.: 9711163422; E-mail: email@ekopro.in, ekoproengineers@gmail.com, website: www.ekopro.in

15	Ficus glomerata	6.95	2.70	3.13	12.78
16	Magnifera indica	6.95	9.42	20.6	37.64
17	Lagerostroemia perviflora	12.51	10.82	14.05	36.57
100 10		100.08	100.06	100.3	300.44

Photographs of Studied Sites



Photo -1: Adhatodavesica, an important medicinal plants.



Photo-2: Datura metal , an important medicinal plant.









Environmental Consultants and Analytical Laboratory

(An ISO 9001:2008 Certified Company)



Photo-3:A water body near Haldia Bhawan



Photo – 4: *Tamarixtroupii*, the salt cedar.



Photo – 5:Wasteland behind central garage



Photo-6: Avenue tree of *S. macrophylla* and *D. regia*





Contact: +91 - 9810243870



EKO PRO ENGINEERS PVT. LTD.

Environmental Consultants and Analytical Laboratory

(An ISO 9001:2008 Certified Company)



Photo-7: large Albezialebbek tree



Photo-8: Degraded land with scattered Acacia arabica.





Contact: +91 - 9810243870



EKO PRO ENGINEERS

Environmental Consultants and Analytical Laboratory

(An ISO 9001:2008 Certified Company)

Office & Laboratory: 32/41, South Side of G. T. Road, UPSIDC Industrial Area, Ghaziabad - 201 009 (Delhi-NCR) INDIA. Contact No.: 9711159210, 9711159427, SMS/Whatsapp No.: 9711163422; E-mail: email@ekopro.in, ekoproengineers@gmail.com, website: www.ekopro.in

9.0 Conclusion

Environmental monitoring for the project was performed as per the given schedule in the contract and the sample were carried out for first season i.e.Oct-Dec-2019 and all the monitoring results of this report were checked and reviewed and this report provides an assessment of the most important impacts i.eAir quality, Noise measurements, Marine water quality for Physico -Chemical and Biological parameters and Marine Sediment quality for Physico-Chemical and Biological parameters along with the Green belt survey.

As per the tested and given results, we can say that no exceeded values of results was recorded, only noise monitoring level was recorded at the edge of standard values in few locations but it was found bit lower than standard the cause might be the sea shore as the monitoring site is just nearby of that sea edge, but there was no direct influence of any source.

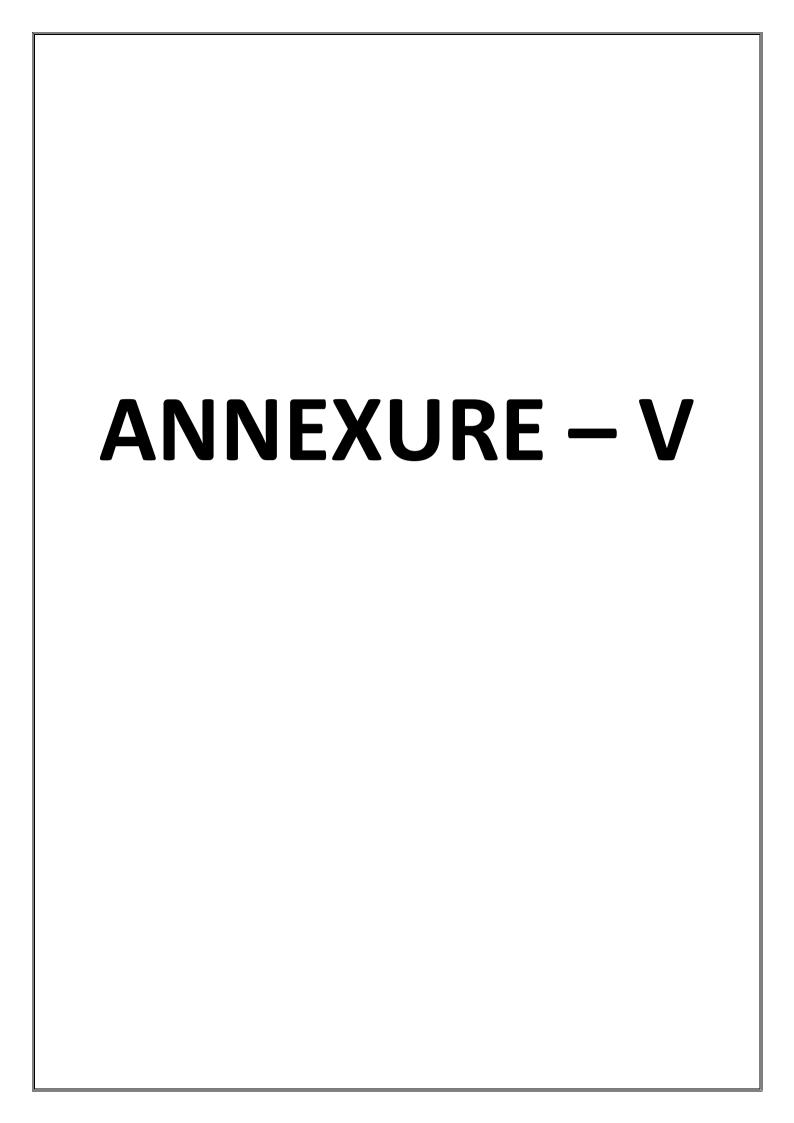
However, still noise level is not considered as higher as the CPCB standard is 75dB for the industrial zones and the reported values are less than the standard.

Other than noise, the rest things are found in controlled condition and as per the Green belt survey, we came to know that Dock is maintaining very good Green belt in surrounding areas with several of species. The Green belt is found around more than 50% area of Dock premises and it will to help to minimize the level of Environmental parameters.











KOLKATA PORT TRUST HALDIA DOCK COMPLEX

AN ISO 9001:2015 ORGANISATION

Office of General Manager (Engineering), Jawahar Tower, Annex. Building (2nd floor),

Haldia Township, Haldia, Dist.: Purba Medinipur,

State: West Bengal, India. Pin -721 607.

Tel. No. :+91 3224-263255/264496

Fax No. + 91 3224-263255

[E-Mail: aganesan.hdc@nic.in]

No. GM (Engg.)/906(E)/195

February 12, 2020

The Director & Member Secretary

Ministry of Environment, Forest & Climate Change Govt. of India Indira Paryavaran Bhawan Ali Ganj, Jor Bagh Road New Delhi - 110 003

Sub: Redevelopment of Cargo Handling Facilities at outer terminal (near 2nd Oil Jetty) at Haldia Dock Complex, Kolkata Port (West Bengal) by Kolkata Port Trust - Environmental and CRZ Clearance - reg.

Ref: F.No.10-27/2015-1A-III dated 30.10.2018

The Environmental and CRZ Clearance for the subject project was granted by Ministry of Environment, Forest & Climate Change (MoEF & CC) vide letter no. F.No.10-27/2015-1A-III dated 30.10.2018. Subsequently, the Consent for Establish of the proposed project was also obtained from West Bengal Pollution Control Board on 13.03.2018 vide Memo No. 130-2N-36/2013(E) dated 13.03.2018 (Enclosure I).

In connection of the above, it is hereby informed that Haldia Dock Complex, Kolkata Port Trust has decided to start the land development work for implementation of the proposed project from the 4th week of February, 2020.

Thanking you,

Yours faithfully,

Copy to:

Dy. Director, MoEF & CC, Bhubaneswar Regional Office, A/3, Rail Vihar, Chandrasekhapur, Bhubaneswar - 751 023.